EMPIRE LIFE GUARANTEED INVESTMENT FUNDS



Table of Contents

Money Market	
Empire Life Money Market GIF	1
Canadian Fixed Income	
Empire Life Bond GIF	3
High Yield Fixed Income	
Empire Life Short Term High Income GIF	5
Empire Life Strategic Corporate Bond GIF	
Canadian Balanced	
Empire Life Asset Allocation GIF	0
Empire Life Balanced GIF	
Empire Life Dividend Balanced GIF	
Empire Life Elite Balanced GIF	
Empire Life Income GIF	
Empire Life Monthly Income GIF	
	13
Canadian Equity	21
Empire Life Canadian Equity GIF Empire Life Dividend Growth GIF	
Empire Life Elite Equity GIF	
Empire Life Bulti-Strategy Canadian Equity GIF	
Empire Life Small Cap GIF	
	23
U.S. Equity	2.4
Empire Life American Value GIF	
Empire Life Multi-Strategy U.S. Equity GIF	33
Global Balanced	
Empire Life Global Asset Allocation GIF	
Empire Life Global Balanced GIF	37
Global Equity	
Empire Life Global Dividend Growth GIF	39
Empire Life Global Equity GIF	41
Empire Life Global Smaller Companies GIF	43
Empire Life Global Sustainable Equity GIF	45
Empire Life International Equity GIF	
Empire Life Multi-Strategy Global Equity GIF	
Empire Life Multi-Strategy Global Growth GIF	50
Portfolio Funds	
Empire Life Emblem Diversified Income Portfolio GIF	51
Empire Life Emblem Conservative Portfolio GIF	53
Empire Life Emblem Balanced Portfolio GIF	55
Empire Life Emblem Moderate Growth Portfolio GIF	57
Empire Life Emblem Growth Portfolio GIF	
Empire Life Emblem Aggressive Growth Portfolio GIF	61
Empire Life Emblem Global Conservative Portfolio GIF	63
Empire Life Emblem Global Balanced Portfolio GIF	
Empire Life Emblem Global Moderate Growth Portfolio GIF	
Empire Life Emblem Global Aggressive Growth Portfolio GIF	
Empire Life Multi-Strategy Global Conservative Portfolio GIF	
Empire Life Multi-Strategy Global Balanced Portfolio GIF	
Empire Life Multi-Strategy Global Growth Balanced Portfolio GIF	
Empire Life Multi-Strategy Global Moderate Growth Portfolio GIF	76

Empire Life Money Market GIF — Class A

Empire Life

September 30, 2021

Fund Details

Inception Date: February 1, 1989 **Net Assets:** \$150,603,231.93

Fund Manager¹:

Empire Life Investments Inc.

Min. Investment:

\$500 initial, \$30 per fund

MER: 1.06%

Asset class: Canadian Money Market

Portfolio Manager(s)

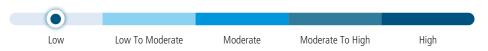
Ian Fung

Empire Life Investment Team

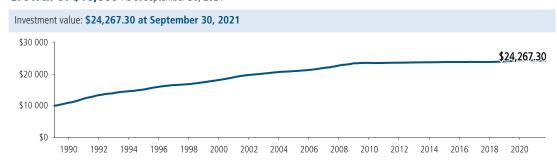
Why Invest

You are seeking income by investing primarily in Canadian money market securities

Risk: Low



Growth of \$10,000 As at September 30, 2021



Compound Returns ² As at September 30, 2021

Series	1 mth	3 mths	6 mths	YTD	1 year	3 years	5 years	10 years	psi
Empire Life Money Market GIF Class A	-0.07%	-0.18%	0.03%	-0.16%	-0.31%	0.46%	0.36%	0.29%	2.75%

Calendar Returns As at September 30, 2021

Series	2011	2012	2013	2014	2015	2016	2017	2018	2019	2020
Empire Life Money Market GIF Class A	0.31%	0.36%	0.16%	0.28%	0.03%	0.16%	-0.04%	0.76%	1.06%	0.20%

Portfolio Allocations As at September 30, 2021

Asset Allocation



Top 10 Holdings

Name	Weight
Hydro One Inc., 3.2%, 1/13/2022	6.04%
VERESEN INC 3.43% 10NOV21	6.01%
VW CREDIT CANADA INC 070CT21 DN	6.00%
TOYOTA CREDIT CAD 03DEC21 DN	6.00%
CENTRAL 1 CREDIT UNION 20DEC21 DN	6.00%
Rogers Communications Inc., 4%, 6/6/2022	5.45%
TD Capital Trust IV 10.000% June 30, 2108	5.37%
MANULIFE BANK OF CANADA 07FEB22 BDN	5.32%
TRANSCANADA PIPELINE 130CT21 DN	4.66%
BCI Quadreal Realty, 11/3/2021	4.00%

Fund codes

Series	Deferred Sales Charge	No load
Class A	ECF0510	ECF0710

1

Empire Life will endeavour to ensure the information presented is accurate and updated, but will not be held liable for inaccuracies. A description of the key features of the individual variable insurance contract is contained in the Information Folder for the product being considered. **Any amount that is allocated to a Segregated Fund is invested at the risk of the contract owner and may increase or decrease in value**.



¹ Empire Life Investments Inc. is the portfolio manager of the Empire Life segregated funds and is a wholly owned subsidiary of The Empire Life Insurance Company.

² Annual Compound Returns: Returns under 1 year are simple rates of return. All others are annual compound rates of return. All returns are calculated after taking expenses, management and administration fees into account. Past performance is no guarantee of future performance.

[®] Registered trademark of The Empire Life Insurance Company. Policies are issued by The Empire Life Insurance Company.

Empire Life Bond GIF — Class A



September 30, 2021

Fund Details

Inception Date: December 31, 1987

Net Assets: \$606,181,302.16

Fund Manager¹:

Empire Life Investments Inc.

Min. Investment:

\$500 initial, \$30 per fund

MER: 2.29%

Asset class: Canadian Fixed Income

Portfolio Manager(s)

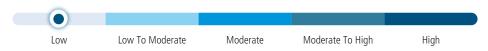
Ian Fung

Empire Life Investment Team

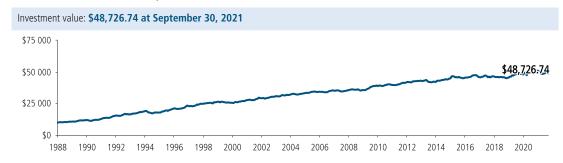
Why Invest

You are seeking income by investing primarily in Canadian investment grade fixed income securities

Risk: Low



Growth of \$10,000 As at September 30, 2021



Compound Returns ² As at September 30, 2021

Series	1 mth	3 mths	6 mths	YTD	1 year	3 years	5 years	10 years	psi
Empire Life Bond GIF Class A	-1.33%	-0.85%	0.44%	-4.71%	-4.28%	2.24%	0.48%	1.58%	4.80%

Calendar Returns As at September 30, 2021

Series	2011	2012	2013	2014	2015	2016	2017	2018	2019	2020
Empire Life Bond GIF Class A	5.51%	2.58%	-2.17%	6.62%	1.38%	0.76%	1.16%	-1.80%	5.21%	6.45%

3

Portfolio Allocations As at September 30, 2021

Asset Allocation



Bond Type



Top 10 Holdings

Name	Weight
Government of Canada 2.000% December 1, 2051	3.80%
Gov. of Canada, 0.50%, 12/1/2030	3.24%
Province of Quebec 3.500% December 1, 2045	2.08%
Province of New Brunswick 3.550% June 3, 2043	1.99%
Government of Canada 0.500% September 1, 2025	1.97%
Canada Housing Trust 2.650% December 15, 2028	1.89%
Province of Ontario 4.700% June 2, 2037	1.86%
Province of Ontario, 0.02%, 6/2/2031	1.75%
Government of Canada 1.250% June 1, 2030	1.59%
Province of Alberta 3.050% December 1, 2048	1.43%

Fund codes

Series	Deferred Sales Charge	No load
Class A	ECF0520	ECF0720





¹ Empire Life Investments Inc. is the portfolio manager of the Empire Life segregated funds and is a wholly owned subsidiary of The Empire Life Insurance Company.

² Annual Compound Returns: Returns under 1 year are simple rates of return. All others are annual compound rates of return. All returns are calculated after taking expenses, management and administration fees into account. Past performance is no guarantee of future performance.

[®] Registered trademark of The Empire Life Insurance Company. Policies are issued by The Empire Life Insurance Company.

Empire Life Short Term High Income GIF — Class L



September 30, 2021

Fund Details

Inception Date: October 23, 2019 **Net Assets:** \$87,209,906.89

Fund Manager¹:

Empire Life Investments Inc.

Min. Investment:

\$1,000 initial, \$50 per fund

MER: 2.34%

Asset class: High Yield Fixed Income

Portfolio Manager(s)

Albert Ngo

Empire Life Investment Team

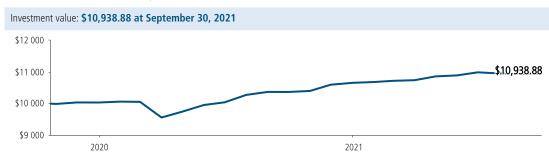
Why Invest

You are seeking income generation, with the potential for capital gains, by investing primarily in fixed income securities with an emphasis on short term, higher-yielding corporate bonds.

Risk: Low



Growth of \$10,000 As at September 30, 2021



Compound Returns ² As at September 30, 2021

Series	1 mth	3 mths	6 mths	YTD	1 year	3 years	5 years	10 years	psi
Empire Life Short Term High Income GIF Class L	-0.03%	-0.46%	1.84%	2.64%	5.49%	_	_	_	4.72%

Calendar Returns As at September 30, 2021

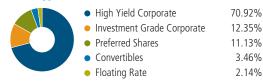
Series	2011	2012	2013	2014	2015	2016	2017	2018	2019	2020
Empire Life Short Term High Income GIF Class L	_	_	_	_	_	_	_	_	_	6.19%

Portfolio Allocations As at September 30, 2021

Asset Allocation

U.S. Bonds Canadian Bonds Cash and Equivalents International Bond Funds

Bond Type



Name	Weight
ROYAL BK OF CANADA 0.2% 010CT21 TD	3.51%
Ford Credit Canada Co., 3.35%, 9/19/2022	2.46%
LAURENTIAN BK CDA 120CT21 BDN	2.30%
Uber Technologies Inc., Callable, 8.00%, 2026/11/01	2.18%
Canadian Imperial Bank of Commerce Preferred 4.400%	2.12%
CSC Holdings LLC, 5.25%, 6/1/2024	2.12%
US Foods Inc., 6.25%, 4/15/2025	2.09%
goeasy Ltd., 5.38%, 12/1/2024	2.03%
Turning Point Brands, Inc., 5.63%, 2/15/2026	1.99%
Tripadvisor, Inc., 7%, 7/15/2025	1.97%

Fund codes

Series	Front-end load	Low load	No load	Deferred Sales Charge
Class L	ECF12032	ECF12232	ECF12332	ECF12532





¹ Empire Life Investments Inc. is the portfolio manager of the Empire Life segregated funds and is a wholly owned subsidiary of The Empire Life Insurance Company.

² Annual Compound Returns: Returns under 1 year are simple rates of return. All others are annual compound rates of return. All returns are calculated after taking expenses, management and administration fees into account. Past performance is no guarantee of future performance.

[®] Registered trademark of The Empire Life Insurance Company. Policies are issued by The Empire Life Insurance Company.

Empire Life Strategic Corporate Bond GIF — Class L



September 30, 2021

Fund Details

Inception Date: May 28, 2018
Net Assets: \$293,994,175.77

Fund Manager¹:

Empire Life Investments Inc.

Min. Investment:

\$1,000 initial, \$50 per fund

MER: 2.46% Asset class:

Global Corporate Fixed Income

Portfolio Manager(s)

Albert Ngo

Empire Life Investment Team

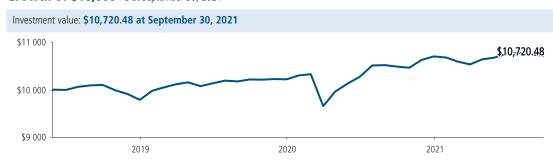
Why Invest

You are seeking income by investing primarily in North American fixed income securities issued by corporations

Risk: Low



Growth of \$10,000 As at September 30, 2021



Compound Returns ² As at September 30, 2021

Series	1 mth	3 mths	6 mths	YTD	1 year	3 years	5 years	10 years	psi
Empire Life Strategic Corporate Bond GIF Class L	-0.22%	-0.37%	1.74%	0.15%	2.19%	2.00%	_	_	2.19%

Calendar Returns As at September 30, 2021

Series	2011	2012	2013	2014	2015	2016	2017	2018	2019	2020
Empire Life Strategic Corporate Bond GIF Class L	_	_	_	_	_	_	_	_	4.41%	4.71%

Portfolio Allocations As at September 30, 2021

Asset Allocation

U.S. Bonds Canadian Bonds Cash and Equivalents International Bond Funds Canadian Equity 0.05%

Bond Type



Name	Weight
ROYAL BK OF CANADA 0.2% 010CT21 TD	7.53%
Fiserv Inc., 2.25%, 6/1/2027	1.80%
Time Warner Entertainment Company Limited Partnership 8.375% July 15, 2033	1.77%
Intercontinental Exchange, Inc., 4%, 10/15/2023	1.76%
Broadcom Inc. 3.459% September 15, 2026	1.73%
Woodbourne Capital Trust II	1.54%
Digital Realty Trust Limited Partnership 3.600% July 1, 2029	1.52%
Ocean Spray Cranberries Inc., 6.25%	1.47%
Enbridge Inc. Floating Rate 5.375% September 27, 2077	1.45%
Bank of America Corporation 3.875% August 1, 2025	1.36%

Fund codes

Series	Front-end load	Low load	No load	Deferred Sales Charge
Class L	ECF12033	ECF12233	ECF12333	ECF12533





¹ Empire Life Investments Inc. is the portfolio manager of the Empire Life segregated funds and is a wholly owned subsidiary of The Empire Life Insurance Company.

² Annual Compound Returns: Returns under 1 year are simple rates of return. All others are annual compound rates of return. All returns are calculated after taking expenses, management and administration fees into account. Past performance is no guarantee of future performance.

[®] Registered trademark of The Empire Life Insurance Company. Policies are issued by The Empire Life Insurance Company.

Empire Life Asset Allocation

GIF — Class A



September 30, 2021

Fund Details

Inception Date: May 2, 1994 Net Assets: \$1,162,437,578.58

Fund Manager1:

Empire Life Investments Inc.

Min. Investment:

\$500 initial, \$30 per fund

MER: 2.66%

Asset class: Tactical Balanced

Portfolio Manager(s)

Doug Cooper Ashley Misquitta Greg Chan

Empire Life Investment Team

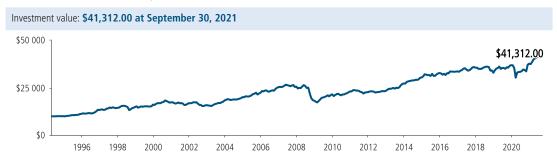
Why Invest

You are seeking growth and income by investing in a tactical mix of primarily Canadian equity and fixed income securities, with a target equity allocation of 65%

Risk: Low to Moderate



Growth of \$10,000 As at September 30, 2021



Compound Returns ² As at September 30, 2021

Series	1 mth	3 mths	6 mths	YTD	1 year	3 years	5 years	10 years	psi
Empire Life Asset Allocation GIF Class A	-1.26%	-0.62%	3.21%	9.53%	20.13%	4.78%	4.28%	6.50%	5.31%

Calendar Returns As at September 30, 2021

Series	2011	2012	2013	2014	2015	2016	2017	2018	2019	2020
Empire Life Asset Allocation GIF Class A	-1.92%	3.37%	16.58%	11.42%	7.64%	2.61%	5.91%	-7.62%	12.27%	2.07%

Portfolio Allocations As at September 30, 2021

Sector Allocation

Financials 28.26% Industrials 14.40% Energy 12.98% Information Technology 10.37% Communication Services 8.05% 6.91% Consumer Discretionary Consumer Staples 6.58% Materials 6.13% Health Care 3.24% Utilities 2.23% Real Estate 0.85%



Name	Weight
Brookfield Business Partners Limited partnership	2.14%
Toronto-Dominion Bank	2.08%
Bank of Nova Scotia	1.95%
Brookfield Asset Management Inc. 'A'	1.94%
Enbridge Inc.	1.67%
Manulife Financial Corporation	1.64%
Franco-Nevada Corporation Com	1.57%
Royal Bank of Canada	1.53%
Shaw Communications Inc. 'B'	1.51%
Royal Bank of Canada, 2.95%, 2023/05/01	1.46%

Fund codes

Series	Deferred Sales Charge	No load
Class A	ECF0540	ECF0740

Empire Life will endeavour to ensure the information presented is accurate and updated, but will not be held liable for inaccuracies. A description of the key features of the individual variable insurance contract is contained in the Information Folder for the product being considered. **Any amount that is allocated to a Segregated Fund is invested at the risk of the contract owner and may increase or decrease in value**.



¹ Empire Life Investments Inc. is the portfolio manager of the Empire Life segregated funds and is a wholly owned subsidiary of The Empire Life Insurance Company.

² Annual Compound Returns: Returns under 1 year are simple rates of return. All others are annual compound rates of return. All returns are calculated after taking expenses, management and administration fees into account. Past performance is no guarantee of future performance.

[®] Registered trademark of The Empire Life Insurance Company. Policies are issued by The Empire Life Insurance Company.

Empire Life Balanced GIF — Class A

September 30, 2021



Fund Details

Inception Date: February 1, 1989 **Net Assets:** \$486,045,382.70

Fund Manager¹:

Empire Life Investments Inc.

Min. Investment:

\$500 initial, \$30 per fund

MER: 2.67%
Asset class:

Canadian Neutral Balanced

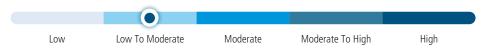
Portfolio Manager(s)

lan Fung Sara Shahram Empire Life Investment Team

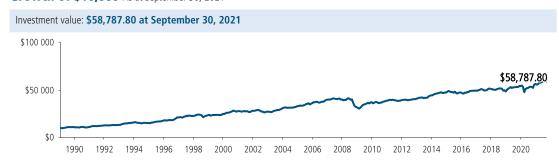
Why Invest

You are seeking growth and income by investing in a strategic mix of primarily Canadian equity and fixed income securities.

Risk: Low to Moderate



Growth of \$10,000 As at September 30, 2021



Compound Returns ² As at September 30, 2021

Series	1 mth	3 mths	6 mths	YTD	1 year	3 years	5 years	10 years	psi
Empire Life Balanced GIF Class A	-1.62%	-0.18%	2.87%	4.43%	10.47%	4.72%	3.67%	4.40%	5.57%

Calendar Returns As at September 30, 2021

Series	2011	2012	2013	2014	2015	2016	2017	2018	2019	2020
Empire Life Balanced GIF Class A	1.41%	3.82%	8.85%	6.42%	0.12%	4.49%	3.59%	-5.48%	11.76%	4.35%

Portfolio Allocations As at September 30, 2021

Sector Allocation

Financials 26.64% Industrials 13.88% Information Technology 12.34% 9.35% Communication Services 8.79% Consumer Discretionary 7.08% 6.74% Consumer Staples Materials 5.32% Health Care 4.57% Real Estate 3.37% Utilities 1.92%



Name	Weight
Royal Bank of Canada	2.12%
ROYAL BK OF CANADA 0.2% 010CT21 TD	1.86%
Brookfield Asset Management Inc. 'A'	1.64%
Toronto-Dominion Bank	1.60%
Bank of Nova Scotia	1.34%
Shaw Communications Inc. 'B'	1.27%
HYDRO ONE INC 210CT21 DN	1.24%
Bank of Montreal	1.19%
Government of Canada 2.000% December 1, 2051	1.04%
Enbridge Inc.	1.03%

Fund codes

Series	Deferred Sales Charge	No load
Class A	ECF0535	ECF0735

Empire Life will endeavour to ensure the information presented is accurate and updated, but will not be held liable for inaccuracies. A description of the key features of the individual variable insurance contract is contained in the Information Folder for the product being considered. **Any amount that is allocated to a Segregated Fund is invested at the risk of the contract owner and may increase or decrease in value**.



¹ Empire Life Investments Inc. is the portfolio manager of the Empire Life segregated funds and is a wholly owned subsidiary of The Empire Life Insurance Company.

² Annual Compound Returns: Returns under 1 year are simple rates of return. All others are annual compound rates of return. All returns are calculated after taking expenses, management and administration fees into account. Past performance is no guarantee of future performance.

[®] Registered trademark of The Empire Life Insurance Company. Policies are issued by The Empire Life Insurance Company.

Empire Life Dividend Balanced GIF — Class G



September 30, 2021

Fund Details

Inception Date: July 14, 2010
Net Assets: \$548,230,215.34

Fund Manager¹:

Empire Life Investments Inc.

Min. Investment:

\$10,000 initial, \$500 per fund

MER: 2.65%

Asset class: Canadian Equity Balanced

Portfolio Manager(s)

Empire Life Investment Team

Why Invest

You are seeking growth and income by investing primarily in equity and fixed income investment funds, with a target equity allocation of 80%

Risk: Low to Moderate



Growth of \$10,000 As at September 30, 2021



Compound Returns ² As at September 30, 2021

Series	1 mth	3 mths	6 mths	YTD	1 year	3 years	5 years	10 years	psi
Empire Life Dividend Balanced GIF Class G	-2.54%	-0.25%	5.11%	11.05%	19.22%	2.30%	2.84%	4.83%	4.73%

Calendar Returns As at September 30, 2021

Series	2011	2012	2013	2014	2015	2016	2017	2018	2019	2020
Empire Life Dividend Balanced GIF Class G	-0.47%	4.34%	14.52%	6.83%	-1.94%	13.20%	4.73%	-12.61%	11.04%	-2.55%

Portfolio Allocations As at September 30, 2021

Sector Allocation





Name	Weight
Royal Bank of Canada	4.20%
Toronto-Dominion Bank	4.14%
Bank of Nova Scotia	4.03%
Brookfield Asset Management Inc. 'A'	3.11%
Enbridge Inc.	2.85%
Emera Inc.	2.74%
TC Energy Corporation	2.72%
Bank of Montreal	2.61%
Canadian Imperial Bank of Commerce	2.53%
Unilever PLC	2.39%

Underlying Fund Holdings

Name	Weight
mpire Life Dividend Growth Fund	80.19%
Empire Life Bond Fund	18.83%

Fund codes

Series	Front-end load	Low load	Deferred Sales Charge
Class G	ECF7046	ECF7246	ECF7546

Empire Life will endeavour to ensure the information presented is accurate and updated, but will not be held liable for inaccuracies. A description of the key features of the individual variable insurance contract is contained in the Information Folder for the product being considered. **Any amount that is allocated to a Segregated Fund is invested at the risk of the contract owner and may increase or decrease in value**.



¹ Empire Life Investments Inc. is the portfolio manager of the Empire Life segregated funds and is a wholly owned subsidiary of The Empire Life Insurance Company.

² Annual Compound Returns: Returns under 1 year are simple rates of return. All others are annual compound rates of return. All returns are calculated after taking expenses, management and administration fees into account. Past performance is no guarantee of future performance.

[®] Registered trademark of The Empire Life Insurance Company. Policies are issued by The Empire Life Insurance Company.

Empire Life Elite Balanced GIF — Class G

Empire Life

September 30, 2021

Fund Details

Inception Date: July 14, 2010
Net Assets: \$536,180,364.27

Fund Manager¹:

Empire Life Investments Inc.

Min. Investment:

\$10,000 initial, \$500 per fund

MER: 2.67%

Asset class: Canadian Equity Balanced

Portfolio Manager(s)

Empire Life Investment Team

Why Invest

You are seeking growth and income by investing primarily in equity and fixed income investment funds, with a target equity allocation of 80%

Risk: Low to Moderate



Growth of \$10,000 As at September 30, 2021



Compound Returns ² As at September 30, 2021

Series	1 mth	3 mths	6 mths	YTD	1 year	3 years	5 years	10 years	psi
Empire Life Elite Balanced GIF Class G	-1.55%	0.08%	4.44%	9.39%	18.85%	6.23%	5.60%	7.20%	6.48%

Calendar Returns As at September 30, 2021

Series	2011	2012	2013	2014	2015	2016	2017	2018	2019	2020
Empire Life Elite Balanced GIF Class G	-3.59%	5.03%	17.58%	10.27%	2.95%	8.34%	5.02%	-6.84%	14.67%	3.99%

Portfolio Allocations As at September 30, 2021

Sector Allocation





Name	Weight
Royal Bank of Canada	2.62%
Shaw Communications Inc. 'B'	2.35%
ROYAL BK OF CANADA 0.2% 010CT21 TD	2.10%
Brookfield Asset Management Inc. 'A'	2.04%
Toronto-Dominion Bank	1.98%
Bank of Nova Scotia	1.69%
Enbridge Inc.	1.48%
Bank of Montreal	1.47%
Alimentation Couche-Tard Inc. 'B'	1.31%
ROYAL BK OF CAD 0.05% 010CT21 \$USD TD	1.23%

Fund codes

Series	Front-end load	Low load	Deferred Sales Charge
Class G	ECF7051	ECF7251	ECF7551

Empire Life will endeavour to ensure the information presented is accurate and updated, but will not be held liable for inaccuracies. A description of the key features of the individual variable insurance contract is contained in the Information Folder for the product being considered. **Any amount that is allocated to a Segregated Fund is invested at the risk of the contract owner and may increase or decrease in value**.

¹ Empire Life Investments Inc. is the portfolio manager of the Empire Life segregated funds and is a wholly owned subsidiary of The Empire Life Insurance Company.

² Annual Compound Returns: Returns under 1 year are simple rates of return. All others are annual compound rates of return. All returns are calculated after taking expenses, management and administration fees into account. Past performance is no guarantee of future performance.

[®] Registered trademark of The Empire Life Insurance Company. Policies are issued by The Empire Life Insurance Company.

Empire Life Income GIF — Class A

September 30, 2021



Fund Details

Inception Date: January 7, 2002 **Net Assets:** \$404,299,441.69

Fund Manager¹:

Empire Life Investments Inc.

Min. Investment:

\$500 initial, \$30 per fund

MER: 2.27%
Asset class:

Canadian Fixed Income Balanced

Portfolio Manager(s)

lan Fung Jennifer Law Sara Shahram Ashley Misquitta

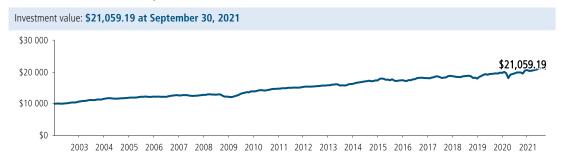
Why Invest

You are seeking growth and income by investing in a strategic mix of primarily Canadian equity and fixed income securities.

Risk: Low



Growth of \$10,000 As at September 30, 2021



Compound Returns ² As at September 30, 2021

Series	1 mth	3 mths	6 mths	YTD	1 year	3 years	5 years	10 years	psi
Empire Life Income GIF Class A	-1.47%	-0.35%	2.51%	1.94%	5.99%	4.06%	2.94%	3.40%	3.85%

Calendar Returns As at September 30, 2021

Series	2011	2012	2013	2014	2015	2016	2017	2018	2019	2020
Empire Life Income GIF Class A	3.67%	3.41%	2.79%	6.66%	0.37%	3.90%	3.38%	-4.17%	10.05%	4.71%

Portfolio Allocations As at September 30, 2021

Asset Allocation

Canadian Bonds Canadian Equity U.S. Equity International Equity U.S. Bonds Cash and Equivalents International Bond Funds

Bond Type



Name	Weight
Government of Canada 2.000% December 1, 2051	2.83%
Province of Ontario 4.700% June 2, 2037	1.64%
ROYAL BK OF CANADA 0.2% 010CT21 TD	1.56%
Royal Bank of Canada	1.38%
Canada Housing Trust 2.400% December 15, 2022	1.24%
Shaw Communications Inc. 'B'	1.24%
Province of New Brunswick 3.550% June 3, 2043	1.12%
Brookfield Asset Management Inc. 'A'	1.07%
Toronto-Dominion Bank	1.04%
407 International Inc. 2.430% May 4, 2027	0.97%

Fund codes

Series	Deferred Sales Charge	No load
Class A	ECF0525	ECF0725

Empire Life will endeavour to ensure the information presented is accurate and updated, but will not be held liable for inaccuracies. A description of the key features of the individual variable insurance contract is contained in the Information Folder for the product being considered. **Any amount that is allocated to a Segregated Fund is invested at the risk of the contract owner and may increase or decrease in value**.



¹ Empire Life Investments Inc. is the portfolio manager of the Empire Life segregated funds and is a wholly owned subsidiary of The Empire Life Insurance Company.

² Annual Compound Returns: Returns under 1 year are simple rates of return. All others are annual compound rates of return. All returns are calculated after taking expenses, management and administration fees into account. Past performance is no guarantee of future performance.

[®] Registered trademark of The Empire Life Insurance Company. Policies are issued by The Empire Life Insurance Company.

Empire Life Monthly Income GIF — Class L

Empire Life

September 30, 2021

Fund Details

Inception Date: April 20, 2015 Net Assets: \$30,453,154.79

Fund Manager¹:

Empire Life Investments Inc.

Min. Investment:

\$1,000 initial, \$50 per fund

MER: 2.85% Asset class:

Canadian Neutral Balanced

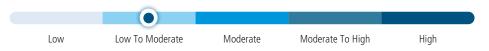
Portfolio Manager(s)

Jennifer Law Ian Fung Empire Life Investment Team Ashley Misquitta

Why Invest

You are seeking growth and income by investing primarily in Canadian equity and fixed income securities.

Risk: Low to Moderate



Growth of \$10,000 As at September 30, 2021



Compound Returns ² As at September 30, 2021

Series	1 mth	3 mths	6 mths	YTD	1 year	3 years	5 years	10 years	psi
Empire Life Monthly Income GIF Class L	-1.33%	0.10%	4.36%	7.40%	12.72%	4.42%	3.59%	_	3.27%

Calendar Returns As at September 30, 2021

Series	2011	2012	2013	2014	2015	2016	2017	2018	2019	2020
Empire Life Monthly Income GIF Class L	_	_	_	_	_	6.71%	4.33%	-6.23%	10.67%	2.59%

Portfolio Allocations As at September 30, 2021

Sector Allocation





Name	Weight
Royal Bank of Canada	3.84%
Toronto-Dominion Bank	3.74%
Government of Canada 1.250% June 1, 2030	2.64%
Brookfield Asset Management Inc. 'A'	2.29%
Bank of Montreal	1.90%
Manulife Financial Corporation	1.70%
Tourmaline Oil Corp. Com	1.70%
Government of Canada 2.500% June 1, 2024	1.68%
Government of Canada 2.000% December 1, 2051	1.66%
Canadian Imperial Bank of Commerce	1.62%

Fund codes

Series	Front-end load	Low load	No load	Deferred Sales Charge
Class L	ECF12048	ECF12248	ECF12348	ECF12548





¹ Empire Life Investments Inc. is the portfolio manager of the Empire Life segregated funds and is a wholly owned subsidiary of The Empire Life Insurance Company.

² Annual Compound Returns: Returns under 1 year are simple rates of return. All others are annual compound rates of return. All returns are calculated after taking expenses, management and administration fees into account. Past performance is no guarantee of future performance.

[®] Registered trademark of The Empire Life Insurance Company. Policies are issued by The Empire Life Insurance Company.

Empire Life Canadian Equity GIF — Class A

Empire Life

September 30, 2021

Fund Details

Inception Date: October 11, 2005 **Net Assets:** \$220,107,005.29

Fund Manager¹:

Empire Life Investments Inc.

Min. Investment:

\$500 initial, \$30 per fund

MER: 2.70%

Asset class: Canadian Equity

Portfolio Manager(s)

Greg Chan Empire Life Investment Team Doug Cooper Sara Shahram

Why Invest

You are seeking growth by investing primarily in Canadian large cap equity securities

Risk: Moderate



Growth of \$10,000 As at September 30, 2021



Compound Returns ² As at September 30, 2021

Series	1 mth	3 mths	6 mths	YTD	1 year	3 years	5 years	10 years	psi
Empire Life Canadian Equity GIF Class A	-1.49%	-0.04%	6.70%	13.57%	23.77%	2.32%	2.85%	5.80%	3.44%

Calendar Returns As at September 30, 2021

Series	2011	2012	2013	2014	2015	2016	2017	2018	2019	2020
Empire Life Canadian Equity GIF Class A	-5.31%	2.81%	18.37%	10.92%	-1.40%	14.97%	5.33%	-14.77%	14.82%	-5.75%

Portfolio Allocations As at September 30, 2021

Sector Allocation





Name	Weight
Royal Bank of Canada	7.12%
Toronto-Dominion Bank	5.46%
Brookfield Asset Management Inc. 'A'	4.05%
Bank of Nova Scotia	3.35%
Canadian National Railway Company	3.28%
Bank of Montreal	2.80%
Canadian Pacific Railway Limited	2.72%
CGI Inc.	2.69%
Enbridge Inc.	2.68%
Manulife Financial Corporation	2.57%

Fund codes

Series	Deferred Sales Charge	No load
Class A	ECF0547	ECF0747





¹ Empire Life Investments Inc. is the portfolio manager of the Empire Life segregated funds and is a wholly owned subsidiary of The Empire Life Insurance Company.

² Annual Compound Returns: Returns under 1 year are simple rates of return. All others are annual compound rates of return. All returns are calculated after taking expenses, management and administration fees into account. Past performance is no guarantee of future performance.

[®] Registered trademark of The Empire Life Insurance Company. Policies are issued by The Empire Life Insurance Company.

Empire Life Dividend Growth GIF — Class A

Empire Life

September 30, 2021

Fund Details

Inception Date: January 15, 1998 Net Assets: \$1,110,706,915.98

Fund Manager¹:

Empire Life Investments Inc.

Min. Investment:

\$500 initial, \$30 per fund

MER: 2.68%
Asset class:

Canadian Dividend & Income Equity

Portfolio Manager(s)

Doug Cooper Empire Life Investment Team Sara Shahram Empire Life Investment Team

Why Invest

You are seeking growth by investing primarily in dividend paying Canadian equity securities

Risk: Low to Moderate



Growth of \$10,000 As at September 30, 2021



Compound Returns ² As at September 30, 2021

Series	1 mth	3 mths	6 mths	YTD	1 year	3 years	5 years	10 years	psi
Empire Life Dividend Growth GIF Class A	-2.85%	-0.10%	6.31%	15.29%	25.87%	2.04%	3.24%	5.60%	6.15%


Calendar Returns As at September 30, 2021

Series	2011	2012	2013	2014	2015	2016	2017	2018	2019	2020
Empire Life Dividend Growth GIF Class A	-1.85%	4.95%	18.90%	7.08%	-2.66%	16.40%	5.59%	-15.30%	12.63%	-5.21%

Portfolio Allocations As at September 30, 2021

Sector Allocation





Name	Weight
Royal Bank of Canada	5.24%
Toronto-Dominion Bank	5.16%
Bank of Nova Scotia	5.02%
Brookfield Asset Management Inc. 'A'	3.88%
Enbridge Inc.	3.56%
Emera Inc.	3.41%
TC Energy Corporation	3.39%
Bank of Montreal	3.25%
Canadian Imperial Bank of Commerce	3.16%
Unilever PLC	2.98%

Fund codes

Series	Deferred Sales Charge	No load
Class A	ECF0545	ECF0745

Empire Life will endeavour to ensure the information presented is accurate and updated, but will not be held liable for inaccuracies. A description of the key features of the individual variable insurance contract is contained in the Information Folder for the product being considered. **Any amount that is allocated to a Segregated Fund is invested at the risk of the contract owner and may increase or decrease in value**.



¹ Empire Life Investments Inc. is the portfolio manager of the Empire Life segregated funds and is a wholly owned subsidiary of The Empire Life Insurance Company.

² Annual Compound Returns: Returns under 1 year are simple rates of return. All others are annual compound rates of return. All returns are calculated after taking expenses, management and administration fees into account. Past performance is no guarantee of future performance.

[®] Registered trademark of The Empire Life Insurance Company. Policies are issued by The Empire Life Insurance Company.

Empire Life Elite Equity GIF — Class A

Empire Life

September 30, 2021

Fund Details

Inception Date: December 1, 1969 **Net Assets:** \$1,147,792,740.92

Fund Manager¹:

Empire Life Investments Inc.

Min. Investment:

\$500 initial, \$30 per fund

MER: 2.68%

Asset class: Canadian Focused Equity

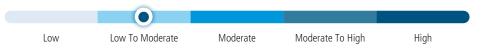
Portfolio Manager(s)

Jennifer Law Sara Shahram Ashley Misquitta Empire Life Investment Team

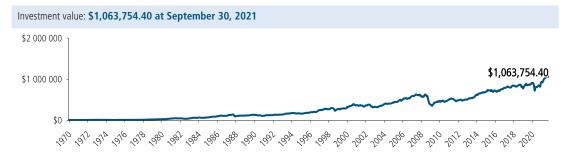
Why Invest

You are seeking growth by investing primarily in Canadian large cap equity securities

Risk: Low to Moderate



Growth of \$10,000 As at September 30, 2021



Compound Returns ² As at September 30, 2021

Series	1 mth	3 mths	6 mths	YTD	1 year	3 years	5 years	10 years	psi
Empire Life Elite Equity GIF Class A	-1.60%	0.32%	5.51%	13.18%	25.48%	7.19%	6.85%	8.65%	9.42%

Calendar Returns As at September 30, 2021

Series	2011	2012	2013	2014	2015	2016	2017	2018	2019	2020
Empire Life Elite Equity GIF Class A	-5.73%	5.85%	22.90%	11.32%	3.43%	10.11%	6.08%	-8.00%	17.42%	2.96%

Portfolio Allocations As at September 30, 2021

Sector Allocation





Name	Weight
Royal Bank of Canada	3.25%
Shaw Communications Inc. 'B'	2.92%
Brookfield Asset Management Inc. 'A'	2.52%
Toronto-Dominion Bank	2.45%
Bank of Nova Scotia	2.09%
Enbridge Inc.	1.83%
Bank of Montreal	1.82%
Alimentation Couche-Tard Inc. 'B'	1.62%
ROYAL BK OF CAD 0.05% 010CT21 \$USD TD	1.53%
Alphabet, Inc. Class C	1.39%

Fund codes

Series	Deferred Sales Charge	No load
Class A	ECF0550	ECF0750

Empire Life will endeavour to ensure the information presented is accurate and updated, but will not be held liable for inaccuracies. A description of the key features of the individual variable insurance contract is contained in the Information Folder for the product being considered. **Any amount that is allocated to a Segregated Fund is invested at the risk of the contract owner and may increase or decrease in value**.



¹ Empire Life Investments Inc. is the portfolio manager of the Empire Life segregated funds and is a wholly owned subsidiary of The Empire Life Insurance Company.

² Annual Compound Returns: Returns under 1 year are simple rates of return. All others are annual compound rates of return. All returns are calculated after taking expenses, management and administration fees into account. Past performance is no guarantee of future performance.

[®] Registered trademark of The Empire Life Insurance Company. Policies are issued by The Empire Life Insurance Company.

Empire Life Multi-Strategy Canadian Equity GIF — Class L



September 30, 2021

Fund Details

Inception Date: October 23, 2019 **Net Assets:** \$7,197,388.98

Fund Manager¹:

The Empire Life Insurance Company

Min. Investment:

\$1,000 initial, \$50 per fund

MER: 3.29%

Asset class: Canadian Equity

Portfolio Manager(s)

Dave Paterson

Empire Life Investment Team

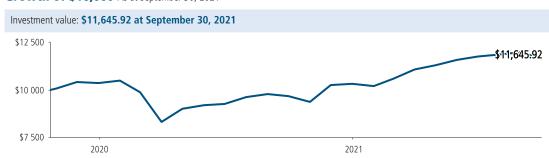
Why Invest

You are seeking long-term growth through capital appreciation by investing mainly in equity securities of Canadian corporations.

Risk: Low to Moderate



Growth of \$10,000 As at September 30, 2021



Compound Returns ² As at September 30, 2021

Series	1 mth	3 mths	6 mths	YTD	1 year	3 years	5 years	10 years	psi
Empire Life Multi-Strategy Canadian Equity GIF Class L	-2.83%	-0.94%	5.14%	12.85%	20.42%	_	_	_	7.77%

Calendar Returns As at September 30, 2021

Series	2011	2012	2013	2014	2015	2016	2017	2018	2019	2020
Empire Life Multi-Strategy Canadian Equity GIF Class L	_	_	_	_	_	_	_	_	_	-0.38%

Portfolio Allocations As at August 31, 2021

Sector Allocation





Underlying Fund Holdings

Name	Weight
Horizon S&P/TSX 60 Index ETF	31.69%
Beutel Goodman North American Focused Equity Fund	19.50%
iShares Core S&P/TSX Cap Composite Index ETF	11.37%
BMO Low Volatility Canadian Equity ETF	10.25%
Guardian Canadian Focused Equity Fund	7.67%
Fidelity Canadian High Quality Index ETF	5.63%
iShares Canadian Growth Index ETF	5.12%
CI First Asset Morningstar Canada Momentum Index ETF	4.69%

Fund codes

Series	Front-end load	Low load	No load	Deferred Sales Charge
Class L	ECF12049	ECF12249	ECF12349	ECF12549





¹ Empire Life Investments Inc. is the portfolio manager of the Empire Life segregated funds and is a wholly owned subsidiary of The Empire Life Insurance Company.

² Annual Compound Returns: Returns under 1 year are simple rates of return. All others are annual compound rates of return. All returns are calculated after taking expenses, management and administration fees into account. Past performance is no guarantee of future performance.

[®] Registered trademark of The Empire Life Insurance Company. Policies are issued by The Empire Life Insurance Company.

Empire Life Small Cap Equity GIF — Class A

Empire Life

September 30, 2021

Fund Details

Inception Date: January 15, 1998 **Net Assets:** \$147,435,864.81

Fund Manager¹:

Empire Life Investments Inc.

Min. Investment:

\$500 initial, \$30 per fund

MER: 2.70%
Asset class:

Canadian Small/Mid Cap Equity

Portfolio Manager(s)

Jennifer Law

Empire Life Investment Team

Why Invest

You are seeking growth by investing primarily in Canadian small cap equity securities

Risk: Moderate to High



Growth of \$10,000 As at September 30, 2021



Compound Returns ² As at September 30, 2021

Series	1 mth	3 mths	6 mths	YTD	1 year	3 years	5 years	10 years	psi
Empire Life Small Cap Equity GIF Class A	-0.42%	1.25%	6.82%	18.20%	48.06%	6.66%	4.07%	5.18%	6.09%

Calendar Returns As at September 30, 2021

Series	2011	2012	2013	2014	2015	2016	2017	2018	2019	2020
Empire Life Small Cap Equity GIF Class A	-16.61%	0.09%	7.87%	3.30%	-1.10%	14.38%	6.52%	-23.14%	11.32%	13.59%

Portfolio Allocations As at September 30, 2021

Sector Allocation





Name	Weight
Park Lawn Corporation	3.36%
StorageVault Canada Inc.	3.25%
CES Energy Solutions Corporation	3.18%
ATS Automation Tooling Systems Inc.	3.03%
Tourmaline Oil Corporation	2.85%
Whitecap Resources Inc.	2.82%
SNC-Lavalin Group Inc.	2.62%
K-Bro Linen Inc.	2.51%
H2O Innovation Inc.	2.51%
Boralex Inc.	2.48%

Fund codes

Series	Deferred Sales Charge	No load
Class A	ECF0555	ECF0755

Empire Life will endeavour to ensure the information presented is accurate and updated, but will not be held liable for inaccuracies. A description of the key features of the individual variable insurance contract is contained in the Information Folder for the product being considered. **Any amount that is allocated to a Segregated Fund is invested at the risk of the contract owner and may increase or decrease in value**.



¹ Empire Life Investments Inc. is the portfolio manager of the Empire Life segregated funds and is a wholly owned subsidiary of The Empire Life Insurance Company.

² Annual Compound Returns: Returns under 1 year are simple rates of return. All others are annual compound rates of return. All returns are calculated after taking expenses, management and administration fees into account. Past performance is no guarantee of future performance.

[®] Registered trademark of The Empire Life Insurance Company. Policies are issued by The Empire Life Insurance Company.

Empire Life American Value GIF — Class A

Empire Life

September 30, 2021

Fund Details

Inception Date: January 7, 2002 Net Assets: \$1,133,237,408.84

Fund Manager¹:

Empire Life Investments Inc.

Min. Investment:

\$500 initial, \$30 per fund

MER: 2.69%

Asset class: U.S. Equity

Portfolio Manager(s)

Ashley Misquitta

Empire Life Investment Team

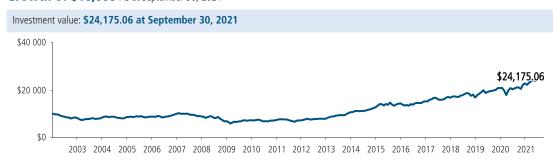
Why Invest

You are seeking growth by investing primarily in U.S. large cap equity securities

Risk: Moderate



Growth of \$10,000 As at September 30, 2021



Compound Returns ² As at September 30, 2021

Series	1 mth	3 mths	6 mths	YTD	1 year	3 years	5 years	10 years	psi
Empire Life American Value GIF Class A	-3.01%	-0.40%	2.53%	6.40%	14.93%	9.42%	10.79%	13.88%	4.58%

Calendar Returns As at September 30, 2021

Series	2011	2012	2013	2014	2015	2016	2017	2018	2019	2020
Empire Life American Value GIF Class A	-1.66%	10.16%	34.51%	19.34%	13.08%	6.01%	9.91%	0.54%	23.55%	9.60%

Portfolio Allocations As at September 30, 2021

Sector Allocation





Name	Weight
ROYAL BK OF CAD 0.05% 010CT21 \$USD TD	4.71%
Microsoft Corporation	3.97%
Alphabet, Inc. Class C	3.90%
MasterCard Inc. 'A'	3.51%
PNC Financial Services Group, Inc. (The) Com	3.49%
Visa Inc. 'A'	3.00%
Raytheon Technologies Corporation	2.95%
Lowe's Companies Inc.	2.91%
Bank of America Corporation	2.70%
Anthem Inc.	2.50%

Fund codes

Series	Deferred Sales Charge	No load
Class A	ECF0560	ECF0760





¹ Empire Life Investments Inc. is the portfolio manager of the Empire Life segregated funds and is a wholly owned subsidiary of The Empire Life Insurance Company.

² Annual Compound Returns: Returns under 1 year are simple rates of return. All others are annual compound rates of return. All returns are calculated after taking expenses, management and administration fees into account. Past performance is no guarantee of future performance.

[®] Registered trademark of The Empire Life Insurance Company. Policies are issued by The Empire Life Insurance Company.

Empire Life Multi-Strategy U.S. Equity GIF — Class L



September 30, 2021

Fund Details

Inception Date: October 23, 2019 **Net Assets:** \$13,752,658.60

Fund Manager¹:

The Empire Life Insurance Company

Min. Investment:

\$1,000 initial, \$50 per fund

MER: 3.34%

Asset class: U.S. Equity

Portfolio Manager(s)

Dave Paterson

Empire Life Investment Team

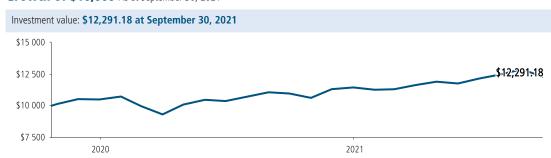
Why Invest

You are seeking long-term growth through capital appreciation by investing mainly in equity securities of U.S. corporations

Risk: Low to Moderate



Growth of \$10,000 As at September 30, 2021



Compound Returns ² As at September 30, 2021

Series	1 mth	3 mths	6 mths	YTD	1 year	3 years	5 years	10 years	psi
Empire Life Multi-Strategy U.S. Equity GIF Class L	-4.52%	1.24%	5.66%	7.41%	12.10%	_	_	_	10.87%

Calendar Returns As at September 30, 2021

Series	2011	2012	2013	2014	2015	2016	2017	2018	2019	2020
Empire Life Multi-Strategy U.S. Equity GIF Class L	_	_	_	_	_	_	_	_	_	9.05%

Portfolio Allocations As at August 31, 2021

Sector Allocation





Underlying Fund Holdings

Name	Weight
Mawer U.S. Equity	14.58%
Vanguard Dividend Appreciation ETF	14.34%
Invesco Russell 1000 Equal Weight ETF	14.22%
VANGUARD RUSSELL 1000 VALUE	13.22%
Invesco QQQ Trust	8.22%
iShares Edge MSCI USA Quality Factor ETF	8.21%
Vanguard S&P 500 ETF	7.67%
iShares MSCI USA Momentum Factor ETF	7.48%
iShares MSCI USA Min Vol Factor ETF	7.32%

Fund codes

Series	Front-end load	Low load	No load	Deferred Sales Charge
Class L	ECF12061	ECF12261	ECF12361	ECF12561





¹ Empire Life Investments Inc. is the portfolio manager of the Empire Life segregated funds and is a wholly owned subsidiary of The Empire Life Insurance Company.

² Annual Compound Returns: Returns under 1 year are simple rates of return. All others are annual compound rates of return. All returns are calculated after taking expenses, management and administration fees into account. Past performance is no guarantee of future performance.

[®] Registered trademark of The Empire Life Insurance Company. Policies are issued by The Empire Life Insurance Company.

Empire Life Global Asset Allocation GIF — Class L



September 30, 2021

Fund Details

Inception Date: May 28, 2018 **Net Assets:** \$162,970,218.06

Fund Manager¹:

Empire Life Investments Inc.

Min. Investment:

\$1,000 initial, \$50 per fund

MER: 3.19%

Asset class: Tactical Balanced

Portfolio Manager(s)

Ashley Misquitta Albert Ngo David Mann Empire Life Investment Team

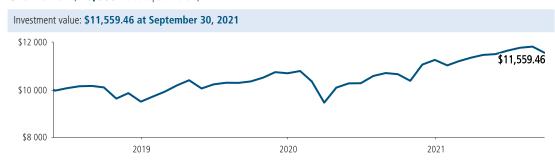
Why Invest

You are seeking growth and income by investing in a tactical mix of primarily global equity and fixed income securities, with a target equity allocation of 65%

Risk: Low to Moderate



Growth of \$10,000 As at September 30, 2021



Compound Returns ² As at September 30, 2021

Series	1 mth	3 mths	6 mths	YTD	1 year	3 years	5 years	10 years	psi
Empire Life Global Asset Allocation GIF Class L	-2.21%	-0.78%	1.81%	2.67%	8.45%	4.59%	_	_	4.37%

Calendar Returns As at September 30, 2021

Series	2011	2012	2013	2014	2015	2016	2017	2018	2019	2020
Empire Life Global Asset Allocation GIF Class L	_	_	_	_	_	_	_	_	12.57%	5.25%

Portfolio Allocations As at September 30, 2021

Sector Allocation





Name	Weight
ROYAL BK OF CANADA 0.2% 010CT21 TD	5.85%
TRANSCANADA PIPELINE 200CT21 DN	3.06%
PNC Financial Services Group, Inc. (The) Com	1.72%
Altria Group Inc.	1.45%
Hoya Corporation	1.45%
American Water Works Company Inc.	1.41%
MSCI Inc. 'A'	1.40%
Bristol-Myers Squibb Company	1.39%
UnitedHealth Group Inc.	1.37%
STORE Capital Corporation	1.34%

Fund codes

Series	Front-end load	Low load	No load	Deferred Sales Charge
Class L	ECF12043	ECF12243	ECF12343	ECF12543

Empire Life will endeavour to ensure the information presented is accurate and updated, but will not be held liable for inaccuracies. A description of the key features of the individual variable insurance contract is contained in the Information Folder for the product being considered. **Any amount that is allocated to a Segregated Fund is invested at the risk of the contract owner and may increase or decrease in value**.





¹ Empire Life Investments Inc. is the portfolio manager of the Empire Life segregated funds and is a wholly owned subsidiary of The Empire Life Insurance Company.

² Annual Compound Returns: Returns under 1 year are simple rates of return. All others are annual compound rates of return. All returns are calculated after taking expenses, management and administration fees into account. Past performance is no guarantee of future performance.

[®] Registered trademark of The Empire Life Insurance Company. Policies are issued by The Empire Life Insurance Company.

Empire Life Global Balanced GIF — Class A

September 30, 2021



Fund Details

Inception Date: June 23, 2003 **Net Assets:** \$346,667,142.13

Fund Manager¹:

Empire Life Investments Inc.

Min. Investment:

\$500 initial, \$30 per fund

MER: 2.94%

Asset class: Global Equity Balanced

Portfolio Manager(s)

lan Fung

Why Invest

You are seeking growth and income by investing in a strategic mix of primarily global equity and fixed income securities, with a target equity allocation of 70%

Risk: Low to Moderate



Growth of \$10,000 As at September 30, 2021



Compound Returns ² As at September 30, 2021

Series	1 mth	3 mths	6 mths	YTD	1 year	3 years	5 years	10 years	psi
Empire Life Global Balanced GIF Class A	-2.87%	-0.47%	3.00%	4.69%	10.45%	4.25%	4.10%	5.81%	2.02%

Calendar Returns As at September 30, 2021

Series	2011	2012	2013	2014	2015	2016	2017	2018	2019	2020
Empire Life Global Balanced GIF Class A	-1.13%	4.04%	15.92%	7.81%	6.32%	1.74%	6.36%	-4.60%	10.72%	3.69%

Portfolio Allocations As at September 30, 2021

Sector Allocation





Name	Weight
ROYAL BK OF CANADA 0.2% 010CT21 TD	2.69%
Toronto-Dominion Bank	2.45%
Province of British Columbia, 1.3%, 1/29/2031	1.77%
Royal Bank of Canada	1.61%
Philip Morris International Inc.	1.56%
Bank of Nova Scotia	1.55%
Bundesrepublik Deutschland Bundesanleihe 0.000% August 15, 2050	1.37%
Government of Canada 2.000% June 1, 2028	1.36%
PNC Financial Services Group, Inc. (The) Com	1.21%
Brookfield Asset Management Inc. 'A'	1.20%

Fund codes

Series	Deferred Sales Charge	No load
Class A	ECF0530	ECF0730

Empire Life will endeavour to ensure the information presented is accurate and updated, but will not be held liable for inaccuracies. A description of the key features of the individual variable insurance contract is contained in the Information Folder for the product being considered. **Any amount that is allocated to a Segregated Fund is invested at the risk of the contract owner and may increase or decrease in value**.



¹ Empire Life Investments Inc. is the portfolio manager of the Empire Life segregated funds and is a wholly owned subsidiary of The Empire Life Insurance Company.

² Annual Compound Returns: Returns under 1 year are simple rates of return. All others are annual compound rates of return. All returns are calculated after taking expenses, management and administration fees into account. Past performance is no guarantee of future performance.

[®] Registered trademark of The Empire Life Insurance Company. Policies are issued by The Empire Life Insurance Company.

Empire Life Global Dividend Growth GIF — Class A



September 30, 2021

Fund Details

Inception Date: May 7, 2007 **Net Assets:** \$126,398,125.43

Fund Manager¹:

Empire Life Investments Inc.

Min. Investment:

\$500 initial, \$30 per fund

MER: 2.63%

Asset class: Global Equity

Portfolio Manager(s)

Ashley Misquitta David Mann

Empire Life Investment Team

Why Invest

You are seeking growth by investing primarily in dividend paying global equity securities

Risk: Moderate



Growth of \$10,000 As at September 30, 2021



Compound Returns ² As at September 30, 2021

Series	1 mth	3 mths	6 mths	YTD	1 year	3 years	5 years	10 years	psi
Empire Life Global Dividend Growth GIF Class A	-3.33%	-0.90%	2.24%	4.47%	12.59%	6.66%	8.22%	9.97%	2.17%

Calendar Returns As at September 30, 2021

Series	2011	2012	2013	2014	2015	2016	2017	2018	2019	2020
Empire Life Global Dividend Growth GIF Class A	-5.50%	9.41%	26.58%	9.42%	13.94%	-3.70%	15.29%	-1.73%	18.94%	5.85%

Portfolio Allocations As at September 30, 2021

Sector Allocation

19.81% Financials Information Technology 14.83% Health Care 14.24% Consumer Discretionary 12.17% Consumer Staples 7.62% Communication Services 7.38% Industrials 7.18% Energy 5.96% Real Estate 3.83% Utilities 3.50% 3.47% Materials



Name	Weight
ROYAL BK OF CANADA 0.2% 010CT21 TD	4.54%
PNC Financial Services Group, Inc. (The) Com	2.79%
HYDRO ONE INC 18NOV21 DN	2.37%
Altria Group Inc.	2.35%
Hoya Corporation	2.34%
American Water Works Company Inc.	2.29%
MSCI Inc. 'A'	2.27%
Bristol-Myers Squibb Company	2.24%
UnitedHealth Group Inc.	2.22%
STORE Capital Corporation	2.17%

Fund codes

Series	Deferred Sales Charge	No load
Class A	ECF0577	ECF0777

Empire Life will endeavour to ensure the information presented is accurate and updated, but will not be held liable for inaccuracies. A description of the key features of the individual variable insurance contract is contained in the Information Folder for the product being considered. **Any amount that is allocated to a Segregated Fund is invested at the risk of the contract owner and may increase or decrease in value**.





¹ Empire Life Investments Inc. is the portfolio manager of the Empire Life segregated funds and is a wholly owned subsidiary of The Empire Life Insurance Company.

² Annual Compound Returns: Returns under 1 year are simple rates of return. All others are annual compound rates of return. All returns are calculated after taking expenses, management and administration fees into account. Past performance is no guarantee of future performance.

[®] Registered trademark of The Empire Life Insurance Company. Policies are issued by The Empire Life Insurance Company.

Empire Life Global Equity GIF — Class A

Empire Life

September 30, 2021

Fund Details

Inception Date: February 1, 1989 **Net Assets:** \$182,143,788.26

Fund Manager¹:

Empire Life Investments Inc.

Min. Investment:

\$500 initial, \$30 per fund

MER: 2.68%

Asset class: Global Equity

Portfolio Manager(s)

Ashley Misquitta David Mann

Empire Life Investment Team

Why Invest

You are seeking growth by investing primarily in global large cap equity securities

Risk: Moderate



Growth of \$10,000 As at September 30, 2021



Compound Returns ² As at September 30, 2021

Series	1 mth	3 mths	6 mths	YTD	1 year	3 years	5 years	10 years	psi
Empire Life Global Equity GIF Class A	-2.83%	0.69%	3.69%	5.71%	14.32%	7.36%	8.54%	11.41%	5.04%

Calendar Returns As at September 30, 2021

Series	2011	2012	2013	2014	2015	2016	2017	2018	2019	2020
Empire Life Global Equity GIF Class A	-8.83%	13.56%	31.90%	11.27%	12.39%	-1.56%	15.45%	-1.85%	17.56%	7.84%

Portfolio Allocations As at September 30, 2021

Sector Allocation





Name	Weight
ROYAL BK OF CANADA 0.2% 010CT21 TD	4.12%
Microsoft Corporation	2.32%
Alphabet, Inc. Class C	2.28%
MasterCard Inc. 'A'	2.05%
PNC Financial Services Group, Inc. (The) Com	2.04%
Visa Inc. 'A'	1.75%
Raytheon Technologies Corporation	1.72%
Lowe's Companies Inc.	1.70%
SUNCOR ENERGY INC 130CT21 DN	1.65%
Bank of America Corporation	1.57%

Fund codes

Series	Deferred Sales Charge	No load
Class A	ECF0570	ECF0770

Empire Life will endeavour to ensure the information presented is accurate and updated, but will not be held liable for inaccuracies. A description of the key features of the individual variable insurance contract is contained in the Information Folder for the product being considered. **Any amount that is allocated to a Segregated Fund is invested at the risk of the contract owner and may increase or decrease in value**.



¹ Empire Life Investments Inc. is the portfolio manager of the Empire Life segregated funds and is a wholly owned subsidiary of The Empire Life Insurance Company.

² Annual Compound Returns: Returns under 1 year are simple rates of return. All others are annual compound rates of return. All returns are calculated after taking expenses, management and administration fees into account. Past performance is no guarantee of future performance.

[®] Registered trademark of The Empire Life Insurance Company. Policies are issued by The Empire Life Insurance Company.

Empire Life Global Smaller Companies GIF — Class A



September 30, 2021

Fund Details

Inception Date: October 11, 2005 **Net Assets:** \$69,908,557.17

Fund Manager¹:

Empire Life Investments Inc.

Min. Investment:

\$500 initial, \$30 per fund

MER: 3.05%
Asset class:

Global Small/Mid Cap Equity

Portfolio Manager(s)

Ashley Misquitta
David Mann

Empire Life Investment Team

Why Invest

You are seeking growth by investing primarily in global small cap equity securities

Risk: Moderate



Growth of \$10,000 As at September 30, 2021



Compound Returns ² As at September 30, 2021

Series	1 mth	3 mths	6 mths	YTD	1 year	3 years	5 years	10 years	psi
Empire Life Global Smaller Companies GIF Class A	-3.41%	2.90%	7.59%	9.62%	20.78%	12.14%	10.48%	12.93%	5.07%

Calendar Returns As at September 30, 2021

Series	2011	2012	2013	2014	2015	2016	2017	2018	2019	2020
Empire Life Global Smaller Companies GIF Class A	-19.83%	13.01%	27.68%	5.81%	24.80%	2.51%	11.22%	-6.09%	21.69%	18.18%

Portfolio Allocations As at September 30, 2021

Sector Allocation

24.89% Industrials Information Technology 17.50% Financials 14.38% Health Care 11.80% Consumer Discretionary 9.26% Materials 5.69% Energy 5.49% Utilities 4.56% Real Estate 4.15% Consumer Staples 1.64% 0.65% Communication Services



Name	Weight
ROYAL BK OF CANADA 0.2% 01OCT21 TD	12.80%
CDW Corporation	2.99%
Techtronic Industries Company Limited	2.69%
Tyler Technologies Inc.	2.53%
Gentex Corporation Com	2.43%
Albemarle Corporation	2.31%
Teleperformance	2.15%
STORE Capital Corporation	2.13%
Morningstar Inc.	1.96%
Ansys Inc	1.94%

Fund codes

Series	Deferred Sales Charge	No load
Class A	ECF0572	ECF0772

Empire Life will endeavour to ensure the information presented is accurate and updated, but will not be held liable for inaccuracies. A description of the key features of the individual variable insurance contract is contained in the Information Folder for the product being considered. **Any amount that is allocated to a Segregated Fund is invested at the risk of the contract owner and may increase or decrease in value**.



¹ Empire Life Investments Inc. is the portfolio manager of the Empire Life segregated funds and is a wholly owned subsidiary of The Empire Life Insurance Company.

² Annual Compound Returns: Returns under 1 year are simple rates of return. All others are annual compound rates of return. All returns are calculated after taking expenses, management and administration fees into account. Past performance is no guarantee of future performance.

[®] Registered trademark of The Empire Life Insurance Company. Policies are issued by The Empire Life Insurance Company.

Empire Life Global Sustainable Equity GIF — Class L



September 30, 2021

Fund Details

Inception Date: January 18, 2021

Net Assets: \$6,371,232.06

Fund Manager¹:

Empire Life Investments Inc.

Min. Investment:

\$1,000 initial, \$50 per fund

MER: 3.46%

Asset class: Global Equity

Portfolio Manager(s)

Ashley Misquitta David Mann

Empire Life Investment Team

Risk: Low to Moderate



Performance As at September 30, 2021

As this fund is new, this information is not available.

Portfolio Allocations As at September 30, 2021

Sector Allocation



Asset Allocation



Top 10 Holdings

Name	Weight
Visa Inc. 'A'	4.51%
Microsoft Corporation	4.35%
Lowe's Companies Inc.	4.19%
PNC Financial Services Group, Inc. (The) Com	3.77%
Comcast Corporation 'A'	3.41%
Chubb Limited	3.14%
Sony Corporation	2.91%
AT&T Inc.	2.68%
Anthem Inc.	2.67%
Air Liquide SA	2.60%

Fund codes

Series	Front-end load	Low load	No load	Deferred Sales Charge
Class L	ECF12071	ECF12271	ECF12371	ECF12571

Empire Life will endeavour to ensure the information presented is accurate and updated, but will not be held liable for inaccuracies. A description of the key features of the individual variable insurance contract is contained in the Information Folder for the product being considered. Any amount that is allocated to a Segregated Fund is invested at the risk of the contract owner and may increase or decrease in value.



¹ Empire Life Investments Inc. is the portfolio manager of the Empire Life segregated funds and is a wholly owned subsidiary of The Empire Life Insurance Company.

² Annual Compound Returns: Returns under 1 year are simple rates of return. All others are annual compound rates of return. All returns are calculated after taking expenses, management and administration fees into account. Past performance is no guarantee of future performance.

[®] Registered trademark of The Empire Life Insurance Company. Policies are issued by The Empire Life Insurance Company.

Empire Life International Equity GIF — Class A



September 30, 2021

Fund Details

Inception Date: June 23, 2003 Net Assets: \$126,648,735.54

Fund Manager¹:

Empire Life Investments Inc.

Min. Investment:

\$500 initial, \$30 per fund

MER: 3.03%

Asset class: International Equity

Portfolio Manager(s)

David Mann

Empire Life Investment Team

Why Invest

You are seeking growth by investing primarily in international large cap equity securities

Risk: Moderate



Growth of \$10,000 As at September 30, 2021



Compound Returns ² As at September 30, 2021

Series	1 mth	3 mths	6 mths	YTD	1 year	3 years	5 years	10 years	psi
Empire Life International Equity GIF Class A	-2.58%	2.25%	5.72%	5.48%	14.58%	5.43%	6.11%	7.95%	2.60%

Calendar Returns As at September 30, 2021

Series	2011	2012	2013	2014	2015	2016	2017	2018	2019	2020
Empire Life International Equity GIF Class A	-16.43%	14.48%	23.77%	2.49%	15.94%	-8.70%	17.88%	-9.06%	14.77%	7.87%

Portfolio Allocations As at September 30, 2021

Sector Allocation





Name	Weight
ROYAL BK OF CANADA 0.2% 010CT21 TD	4.45%
Air Liquide SA	2.94%
ASML Holding NV	2.93%
Pernod Ricard SA	2.70%
Aon PLC	2.59%
FinecoBank Banca Fineco SpA	2.58%
Diageo PLC	2.56%
Novartis AG	2.54%
Hoya Corporation	2.49%
Nestlé SA	2.48%

Fund codes

Series	Deferred Sales Charge	No load
Class A	ECF0575	ECF0775

Empire Life will endeavour to ensure the information presented is accurate and updated, but will not be held liable for inaccuracies. A description of the key features of the individual variable insurance contract is contained in the Information Folder for the product being considered. **Any amount that is allocated to a Segregated Fund is invested at the risk of the contract owner and may increase or decrease in value**.



¹ Empire Life Investments Inc. is the portfolio manager of the Empire Life segregated funds and is a wholly owned subsidiary of The Empire Life Insurance Company.

² Annual Compound Returns: Returns under 1 year are simple rates of return. All others are annual compound rates of return. All returns are calculated after taking expenses, management and administration fees into account. Past performance is no guarantee of future performance.

[®] Registered trademark of The Empire Life Insurance Company. Policies are issued by The Empire Life Insurance Company.

Empire Life Multi-Strategy Global Equity GIF — Class L



September 30, 2021

Fund Details

Inception Date: October 23, 2019 **Net Assets:** \$64,695,070.81

Fund Manager¹:

The Empire Life Insurance Company

Min. Investment:

\$1,000 initial, \$50 per fund

MER: 3.34%

Asset class: Global Equity

Portfolio Manager(s)

Dave Paterson

Empire Life Investment Team

Why Invest

You are seeking long-term growth through capital appreciation by investing mainly in equity securities of corporations located anywhere around the world.

Risk: Low to Moderate



Growth of \$10,000 As at September 30, 2021



Compound Returns ² As at September 30, 2021

Series	1 mth	3 mths	6 mths	YTD	1 year	3 years	5 years	10 years	psi
Empire Life Multi-Strategy Global Equity GIF Class L	-4.13%	0.42%	4.26%	4.65%	9.58%	_	_	_	7.43%

Calendar Returns As at September 30, 2021

Series	2011	2012	2013	2014	2015	2016	2017	2018	2019	2020
Empire Life Multi-Strategy Global Equity GIF Class L	_	_	_	_	_	_	_	_	_	5.55%

Portfolio Allocations As at August 31, 2021

Sector Allocation





Underlying Fund Holdings

Name	Weight
Guardian Fundamental Global Equity Fund	15.23%
Vanguard S&P 500 ETF	11.48%
ISHARES RUSSELL MIDCAP INDEX	10.44%
Mawer INTL Equity Pooled Fund	10.38%
Vanguard Dividend Appreciation ETF	10.04%
Vanguard International Dividend Appreciation ETF	10.03%
iShares MSCI USA Min Vol Factor ETF	7.64%
VANGUARD RUSSELL 1000 VALUE	5.32%
iShares Core MSCI Pacific ETF	4.73%
iShares MSCI USA Momentum Factor ETF	4.53%

Fund codes

Series	Front-end load	Low load	No load	Deferred Sales Charge
Class L	ECF12062	ECF12262	ECF12362	ECF12562

Empire Life will endeavour to ensure the information presented is accurate and updated, but will not be held liable for inaccuracies. A description of the key features of the individual variable insurance contract is contained in the Information Folder for the product being considered. **Any amount that is allocated to a Segregated Fund is invested at the risk of the contract owner and may increase or decrease in value**.

¹ Empire Life Investments Inc. is the portfolio manager of the Empire Life segregated funds and is a wholly owned subsidiary of The Empire Life Insurance Company.

² Annual Compound Returns: Returns under 1 year are simple rates of return. All others are annual compound rates of return. All returns are calculated after taking expenses, management and administration fees into account. Past performance is no guarantee of future performance.

[®] Registered trademark of The Empire Life Insurance Company. Policies are issued by The Empire Life Insurance Company.

Empire Life Multi-Strategy Global Growth GIF — Class L

Empire Life

September 30, 2021

Fund Details

Inception Date: January 18, 2021 **Net Assets:** \$6,810,009.44

Fund Manager¹:

The Empire Life Insurance Company

Min. Investment:

\$1,000 initial, \$50 per fund

MER: 3.46%

Asset class: Global Equity

Portfolio Manager(s)

Dave Paterson

Empire Life Investment Team

Risk: Moderate



Performance As at September 30, 2021

As this fund is new, this information is not available.

Portfolio Allocations As at August 31, 2021

Sector Allocation



Asset Allocation



Underlying Fund Holdings

Name	Weight
Invesco QQQ Trust	20.20%
VANGUARD RUSSELL 1000 GROWTH ETF	19.68%
iShares Russell Top 200 Growth ETF	16.36%
GLOBAL X THEMATIC GROWTH ETF	10.40%
Guardian Fundamental Global Equity Fund	9.30%
FIRST TRUST INTERNATIONAL EQUI	7.60%
iShares MSCI EAFE Growth Index	7.47%
iShares MSCI International Momentum Factor ETF	4.79%

Fund codes

Series	Front-end load	Low load	No load	Deferred Sales Charge
Class L	ECF12063	ECF12263	ECF12363	ECF12563

Empire Life will endeavour to ensure the information presented is accurate and updated, but will not be held liable for inaccuracies. A description of the key features of the individual variable insurance contract is contained in the Information Folder for the product being considered. **Any amount that is allocated to a Segregated Fund is invested at the risk of the contract owner and may increase or decrease in value**



¹ Empire Life Investments Inc. is the portfolio manager of the Empire Life segregated funds and is a wholly owned subsidiary of The Empire Life Insurance Company.

² Annual Compound Returns: Returns under 1 year are simple rates of return. All others are annual compound rates of return. All returns are calculated after taking expenses, management and administration fees into account. Past performance is no guarantee of future performance.

[®] Registered trademark of The Empire Life Insurance Company. Policies are issued by The Empire Life Insurance Company.

Empire Life Emblem Diversified Income Portfolio GIF — Class L



September 30, 2021

Fund Details

Inception Date: November 3, 2014 Net Assets: \$50,206,384.09

Fund Manager¹:

Empire Life Investments Inc.

Min. Investment:

\$1,000 initial, \$50 per fund

MER: 2.65% Asset class:

Canadian Fixed Income Balanced

Portfolio Manager(s)

Empire Life Investment Team

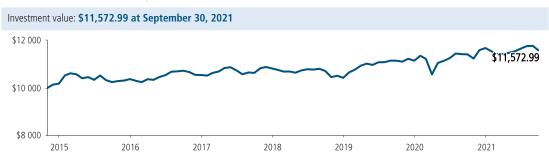
Why Invest

You are seeking current income and some growth by investing primarily in equity and fixed income securities, with a target equity allocation of 20%

Risk: Low



Growth of \$10,000 As at September 30, 2021



Compound Returns ² As at September 30, 2021

Series	1 mth	3 mths	6 mths	YTD	1 year	3 years	5 years	10 years	psi
Empire Life Emblem Diversified Income Portfolio GIF Class L	-1.67%	-0.65%	1.31%	-0.88%	1.44%	2.63%	1.54%	_	2.14%

Calendar Returns As at September 30, 2021


Series	2011	2012	2013	2014	2015	2016	2017	2018	2019	2020
Empire Life Emblem Diversified Income Portfolio GIF Class L	_	_	_	_	1.88%	1.67%	2.59%	-3.62%	6.91%	4.79%

Portfolio Allocations As at September 30, 2021

Asset Allocation



Bond Type



Name	Weight
Government of Canada 1.250% June 1, 2030	3.61%
Government of Canada 2.000% December 1, 2051	2.67%
CANADA HOUSING TRUST NO 1 1.1% 15DEC26	2.51%
Government of Canada 2.250% June 1, 2029	2.05%
Canada Housing Trust 2.900% June 15, 2024	1.91%
Canada Housing Trust 2.550% December 15, 2023	1.89%
Canada Housing Trust No.1, 0.01%, 6/15/2026	1.87%
Province of Ontario, 0.02%, 6/2/2031	1.38%
Province of Ontario 1.900% December 2, 2051	1.19%
Province of New Brunswick 3.550% June 3, 2043	1.14%

Fund codes

Series	Front-end load	Low load	No load	Deferred Sales Charge
Class L	ECF12079	ECF12279	ECF12379	ECF12579

Empire Life will endeavour to ensure the information presented is accurate and updated, but will not be held liable for inaccuracies. A description of the key features of the individual variable insurance contract is contained in the Information Folder for the product being considered. **Any amount that is allocated to a Segregated Fund is invested at the risk of the contract owner and may increase or decrease in value**.



¹ Empire Life Investments Inc. is the portfolio manager of the Empire Life segregated funds and is a wholly owned subsidiary of The Empire Life Insurance Company.

² Annual Compound Returns: Returns under 1 year are simple rates of return. All others are annual compound rates of return. All returns are calculated after taking expenses, management and administration fees into account. Past performance is no guarantee of future performance.

[®] Registered trademark of The Empire Life Insurance Company. Policies are issued by The Empire Life Insurance Company.

Empire Life Emblem Conservative Portfolio GIF — Class L



September 30, 2021

Fund Details

Inception Date: November 3, 2014 **Net Assets:** \$165,882,643.84

Fund Manager¹:

Empire Life Investments Inc.

Min. Investment:

\$1,000 initial, \$50 per fund

MER: 2.65% Asset class:

Canadian Fixed Income Balanced

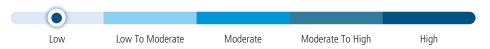
Portfolio Manager(s)

Empire Life Investment Team

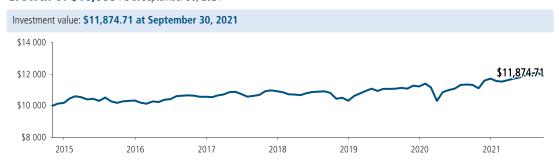
Why Invest

You are seeking growth and income by investing primarily in equity and fixed income securities, with a target equity allocation of 35%

Risk: Low



Growth of \$10,000 As at September 30, 2021



Compound Returns ² As at September 30, 2021

Series	1 mth	3 mths	6 mths	YTD	1 year	3 years	5 years	10 years	psi
Empire Life Emblem Conservative Portfolio GIF Class L	-1.71%	-0.44%	2.21%	1.39%	4.95%	3.17%	2.19%	_	2.52%

Calendar Returns As at September 30, 2021

Series	2011	2012	2013	2014	2015	2016	2017	2018	2019	2020
Empire Life Emblem Conservative Portfolio GIF Class L	_	_	_	_	1.42%	2.35%	3.30%	-5.48%	8.73%	4.40%

Portfolio Allocations As at September 30, 2021

Asset Allocation



Bond Type



Top 10 Holdings

Name	Weight
VW CRED CDA INC 210CT21 DN	2.30%
HYDRO ONE INC 10NOV21 DN	1.73%
Royal Bank of Canada	1.50%
CANADA HOUSING TRUST NO 1 1.1% 15DEC26	1.42%
Government of Canada 2.500% June 1, 2024	1.41%
AltaLink L.P., 2.98%, 11/28/2022	1.29%
Toronto-Dominion Bank	1.29%
Government of Canada 2.250% June 1, 2029	1.29%
Royal Bank of Canada, 2.95%, 5/1/2023	1.22%
Canada Housing Trust 2.550% December 15, 2023	1.20%

Fund codes

Series	Front-end load	Low load	No load	Deferred Sales Charge
Class L	ECF12081	ECF12281	ECF12381	ECF12581

Empire Life will endeavour to ensure the information presented is accurate and updated, but will not be held liable for inaccuracies. A description of the key features of the individual variable insurance contract is contained in the Information Folder for the product being considered. **Any amount that is allocated to a Segregated Fund is invested at the risk of the contract owner and may increase or decrease in value**.





¹ Empire Life Investments Inc. is the portfolio manager of the Empire Life segregated funds and is a wholly owned subsidiary of The Empire Life Insurance Company.

² Annual Compound Returns: Returns under 1 year are simple rates of return. All others are annual compound rates of return. All returns are calculated after taking expenses, management and administration fees into account. Past performance is no guarantee of future performance.

[®] Registered trademark of The Empire Life Insurance Company. Policies are issued by The Empire Life Insurance Company.

Empire Life Emblem Balanced Portfolio GIF — Class L



September 30, 2021

Fund Details

Inception Date: November 3, 2014
Net Assets: \$219,259,092.11

Fund Manager¹:

Empire Life Investments Inc.

Min. Investment:

\$1,000 initial, \$50 per fund

MER: 2.85%
Asset class:

Canadian Neutral Balanced

Portfolio Manager(s)

Empire Life Investment Team

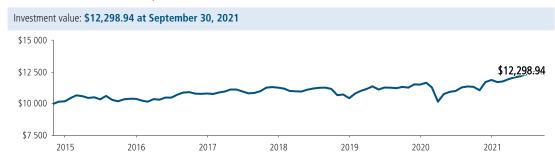
Why Invest

You are seeking growth and income by investing primarily in equity and fixed income securities, with a target equity allocation of 50%

Risk: Low to Moderate



Growth of \$10,000 As at September 30, 2021



Compound Returns ² As at September 30, 2021

Series	1 mth	3 mths	6 mths	YTD	1 year	3 years	5 years	10 years	psi
Empire Life Emblem Balanced Portfolio GIF Class L	-1.88%	-0.35%	2.89%	3.56%	8.52%	3.26%	2.42%	_	3.04%

Calendar Returns As at September 30, 2021

Series	2011	2012	2013	2014	2015	2016	2017	2018	2019	2020
Empire Life Emblem Balanced Portfolio GIF Class L	_	_	_	_	1.93%	4.07%	4.28%	-7.39%	10.30%	3.16%

Portfolio Allocations As at September 30, 2021

Sector Allocation





Name	Weight
Royal Bank of Canada	2.14%
Toronto-Dominion Bank	1.83%
Canada Housing Trust No.1, 1.8%, 12/15/2024	1.72%
Bank of Nova Scotia	1.45%
Brookfield Asset Management Inc. 'A'	1.37%
HYDRO ONE INC 10NOV21 DN	1.25%
Alphabet Inc. Cap Stk Cl C	1.11%
Province of Ontario 4.700% June 2, 2037	1.09%
Enbridge Inc.	1.08%
Bank of Montreal	1.05%

Fund codes

Series	Front-end load	Low load	No load	Deferred Sales Charge
Class L	ECF12083	ECF12283	ECF12383	ECF12583

Empire Life will endeavour to ensure the information presented is accurate and updated, but will not be held liable for inaccuracies. A description of the key features of the individual variable insurance contract is contained in the Information Folder for the product being considered. **Any amount that is allocated to a Segregated Fund is invested at the risk of the contract owner and may increase or decrease in value**.



¹ Empire Life Investments Inc. is the portfolio manager of the Empire Life segregated funds and is a wholly owned subsidiary of The Empire Life Insurance Company.

² Annual Compound Returns: Returns under 1 year are simple rates of return. All others are annual compound rates of return. All returns are calculated after taking expenses, management and administration fees into account. Past performance is no guarantee of future performance.

[®] Registered trademark of The Empire Life Insurance Company. Policies are issued by The Empire Life Insurance Company.

Empire Life Emblem Moderate Growth Portfolio GIF — Class L



September 30, 2021

Fund Details

Inception Date: November 3, 2014 **Net Assets:** \$289,066,646.63

Fund Manager¹:

Empire Life Investments Inc.

Min. Investment:

\$1,000 initial, \$50 per fund

MER: 2.95%

Asset class: Canadian Equity Balanced

Portfolio Manager(s)

Empire Life Investment Team

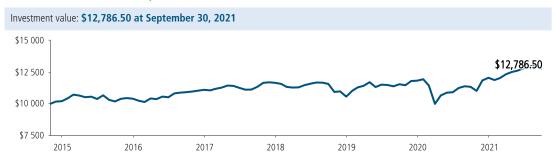
Why Invest

You are seeking growth and income by investing primarily in equity and fixed income securities, with a target equity allocation of 65%

Risk: Low to Moderate



Growth of \$10,000 As at September 30, 2021



Compound Returns ² As at September 30, 2021

Series	1 mth	3 mths	6 mths	YTD	1 year	3 years	5 years	10 years	psi
Empire Life Emblem Moderate Growth Portfolio GIF Class L	-2.01%	-0.21%	3.73%	6.10%	12.81%	3.40%	3.22%	_	3.62%

Calendar Returns As at September 30, 2021

Series	2011	2012	2013	2014	2015	2016	2017	2018	2019	2020
Empire Life Emblem Moderate Growth Portfolio GIF Class L	_	_	_	_	1.90%	6.78%	4.95%	-9.35%	11.95%	1.94%

Portfolio Allocations As at September 30, 2021

Sector Allocation





Name	Weight
Royal Bank of Canada	2.90%
Toronto-Dominion Bank	2.49%
Bank of Nova Scotia	1.96%
Brookfield Asset Management Inc. 'A'	1.86%
Enbridge Inc.	1.46%
Alphabet Inc. Cap Stk CI C	1.42%
Bank of Montreal	1.42%
Canadian National Railway Company	1.30%
Manulife Financial Corporation	1.29%
HYDRO ONE INC 10NOV21 DN	1.28%

Fund codes

Series	Front-end load	Low load	No load	Deferred Sales Charge
Class L	ECF12085	ECF12285	ECF12385	ECF12585

Empire Life will endeavour to ensure the information presented is accurate and updated, but will not be held liable for inaccuracies. A description of the key features of the individual variable insurance contract is contained in the Information Folder for the product being considered. **Any amount that is allocated to a Segregated Fund is invested at the risk of the contract owner and may increase or decrease in value**.



¹ Empire Life Investments Inc. is the portfolio manager of the Empire Life segregated funds and is a wholly owned subsidiary of The Empire Life Insurance Company.

² Annual Compound Returns: Returns under 1 year are simple rates of return. All others are annual compound rates of return. All returns are calculated after taking expenses, management and administration fees into account. Past performance is no guarantee of future performance.

[®] Registered trademark of The Empire Life Insurance Company. Policies are issued by The Empire Life Insurance Company.

Empire Life Emblem Growth Portfolio GIF — Class L



September 30, 2021

Fund Details

Inception Date: November 3, 2014 **Net Assets:** \$280,471,252.60

Fund Manager¹:

Empire Life Investments Inc.

Min. Investment:

\$1,000 initial, \$50 per fund

MER: 3.01%

Asset class: Canadian Equity Balanced

Portfolio Manager(s)

Empire Life Investment Team

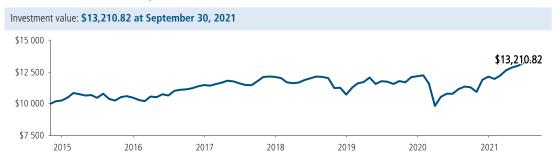
Why Invest

You are seeking growth and income by investing primarily in equity and fixed income securities, with a target equity allocation of 80%

Risk: Low to Moderate



Growth of \$10,000 As at September 30, 2021



Compound Returns ² As at September 30, 2021

Series	1 mth	3 mths	6 mths	YTD	1 year	3 years	5 years	10 years	psi
Empire Life Emblem Growth Portfolio GIF Class L	-2.09%	-0.02%	4.58%	8.83%	16.96%	3.20%	3.48%	_	4.11%

Calendar Returns As at September 30, 2021

Series	2011	2012	2013	2014	2015	2016	2017	2018	2019	2020
Empire Life Emblem Growth Portfolio GIF Class L	_	_	_	_	2.13%	9.54%	5.59%	-11.51%	13.53%	-0.27%

Portfolio Allocations As at September 30, 2021

Sector Allocation





Name	Weight
Royal Bank of Canada	3.70%
Toronto-Dominion Bank	3.18%
Bank of Nova Scotia	2.50%
Brookfield Asset Management Inc. 'A'	2.37%
Enbridge Inc.	1.87%
Bank of Montreal	1.81%
Alphabet Inc. Cap Stk Cl C	1.66%
Canadian National Railway Company	1.66%
Manulife Financial Corporation	1.65%
TC Energy Corporation	1.57%

Fund codes

Series	Front-end load	Low load	No load	Deferred Sales Charge
Class L	ECF12087	ECF12287	ECF12387	ECF12587

Empire Life will endeavour to ensure the information presented is accurate and updated, but will not be held liable for inaccuracies. A description of the key features of the individual variable insurance contract is contained in the Information Folder for the product being considered. **Any amount that is allocated to a Segregated Fund is invested at the risk of the contract owner and may increase or decrease in value**.

¹ Empire Life Investments Inc. is the portfolio manager of the Empire Life segregated funds and is a wholly owned subsidiary of The Empire Life Insurance Company.

² Annual Compound Returns: Returns under 1 year are simple rates of return. All others are annual compound rates of return. All returns are calculated after taking expenses, management and administration fees into account. Past performance is no guarantee of future performance.

[®] Registered trademark of The Empire Life Insurance Company. Policies are issued by The Empire Life Insurance Company.

Empire Life Emblem Aggressive Growth Portfolio GIF — Class L



September 30, 2021

Fund Details

Inception Date: November 3, 2014

Net Assets: \$31,487,746.40

Fund Manager1:

Empire Life Investments Inc.

Min. Investment:

\$1,000 initial, \$50 per fund

MER: 3.38%

Asset class: Canadian Focused Equity

Portfolio Manager(s)

Empire Life Investment Team

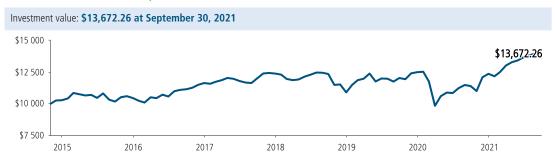
Why Invest

You are seeking growth by investing primarily in equity securities

Risk: Low to Moderate



Growth of \$10,000 As at September 30, 2021



Compound Returns ² As at September 30, 2021

Series	1 mth	3 mths	6 mths	YTD	1 year	3 years	5 years	10 years	psi
Empire Life Emblem Aggressive Growth Portfolio GIF Class L	-2.25%	0.01%	5.03%	10.60%	19.95%	3.46%	4.18%	_	4.63%

Calendar Returns As at September 30, 2021

Series	2011	2012	2013	2014	2015	2016	2017	2018	2019	2020
Empire Life Emblem Aggressive Growth Portfolio GIF Class L	_	_	_	_	1.65%	11.35%	6.44%	-12.00%	14.64%	-1.03%

Portfolio Allocations As at September 30, 2021

Sector Allocation





Name	Weight
Royal Bank of Canada	4.06%
Toronto-Dominion Bank	3.45%
VW CRED CDA INC 210CT21 DN	3.20%
Bank of Nova Scotia	2.65%
Brookfield Asset Management Inc. 'A'	2.57%
Enbridge Inc.	2.02%
Alphabet Inc. Cap Stk Cl C	1.95%
Bank of Montreal	1.94%
Canadian National Railway Company	1.82%
Manulife Financial Corporation	1.77%

Fund codes

Series	Front-end load	Low load	No load	Deferred Sales Charge
Class L	ECF12089	ECF12289	ECF12389	ECF12589

Empire Life will endeavour to ensure the information presented is accurate and updated, but will not be held liable for inaccuracies. A description of the key features of the individual variable insurance contract is contained in the Information Folder for the product being considered. **Any amount that is allocated to a Segregated Fund is invested at the risk of the contract owner and may increase or decrease in value**.



¹ Empire Life Investments Inc. is the portfolio manager of the Empire Life segregated funds and is a wholly owned subsidiary of The Empire Life Insurance Company.

² Annual Compound Returns: Returns under 1 year are simple rates of return. All others are annual compound rates of return. All returns are calculated after taking expenses, management and administration fees into account. Past performance is no guarantee of future performance.

[®] Registered trademark of The Empire Life Insurance Company. Policies are issued by The Empire Life Insurance Company.

Empire Life Emblem Global Conservative Portfolio GIF — Class L



September 30, 2021

Fund Details

Inception Date: May 28, 2018 **Net Assets:** \$52,239,847.86

Fund Manager¹:

Empire Life Investments Inc.

Min. Investment:

\$1,000 initial, \$50 per fund

MER: 2.79% Asset class:

Global Fixed Income Balanced

Portfolio Manager(s)

Empire Life Investment Team

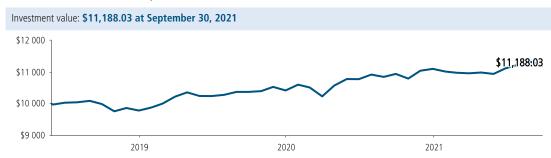
Why Invest

You are seeking growth and income by investing primarily in global equity and fixed income securities, with a target equity allocation of 30%

Risk: Low



Growth of \$10,000 As at September 30, 2021



Compound Returns ² As at September 30, 2021

Series	1 mth	3 mths	6 mths	YTD	1 year	3 years	5 years	10 years	psi
Empire Life Emblem Global Conservative Portfolio GIF Class L	-1.21%	0.62%	2.07%	0.78%	2.26%	3.85%	_	_	3.40%

Calendar Returns As at September 30, 2021

Series	2011	2012	2013	2014	2015	2016	2017	2018	2019	2020
Empire Life Emblem Global Conservative Portfolio GIF Class L	_	_	_	_	_	_	_	_	6.49%	6.54%

Portfolio Allocations As at September 30, 2021

Asset Allocation

Canadian Bonds U.S. Bonds U.S. Equity International Equity Cash and Equivalents Canadian Equity International Bond Funds 12.07% 4.03% International Bond Funds 1.29%

Bond Type



Name	Weight
Canada Housing Trust 1.750% June 15, 2030	4.37%
Royal Bank of Canada Floating Rate 2.088% June 30, 2030	4.37%
Canada Housing Trust No.1, 1.10%, 3/15/2031	3.30%
Government of Canada 2.000% June 1, 2028	1.97%
TRANSCANADA PIPL LIMITED 09DEC21 DN	1.92%
Canada Housing Trust 2.350% December 15, 2018	1.64%
Bausch Health Cos. Inc. of the United States, Callable, 9.25%, 2026/04/01	1.23%
Ford Credit Canada Co., 3.35%, 9/19/2022	1.23%
Scotiabank Capital Trust 5.650% December 31, 2056	1.18%
Ocean Spray Cranberries Inc., 6.25%	1.04%

Fund codes

Series	Front-end load	Low load	No load	Deferred Sales Charge
Class L	ECF12091	ECF12291	ECF12391	ECF12591

Empire Life will endeavour to ensure the information presented is accurate and updated, but will not be held liable for inaccuracies. A description of the key features of the individual variable insurance contract is contained in the Information Folder for the product being considered. **Any amount that is allocated to a Segregated Fund is invested at the risk of the contract owner and may increase or decrease in value**.



¹ Empire Life Investments Inc. is the portfolio manager of the Empire Life segregated funds and is a wholly owned subsidiary of The Empire Life Insurance Company.

² Annual Compound Returns: Returns under 1 year are simple rates of return. All others are annual compound rates of return. All returns are calculated after taking expenses, management and administration fees into account. Past performance is no guarantee of future performance.

[®] Registered trademark of The Empire Life Insurance Company. Policies are issued by The Empire Life Insurance Company.

Empire Life Emblem Global Balanced Portfolio GIF — Class L



September 30, 2021

Fund Details

Inception Date: May 28, 2018 Net Assets: \$84,515,960.37

Fund Manager¹:

Empire Life Investments Inc.

Min. Investment:

\$1,000 initial, \$50 per fund

MER: 2.97%

Asset class: Global Neutral Balanced

Portfolio Manager(s)

Empire Life Investment Team

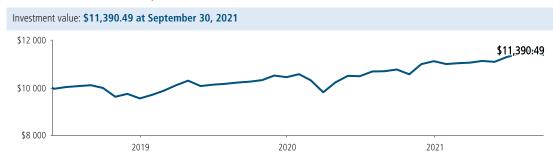
Why Invest

You are seeking growth and income by investing primarily in global equity and fixed income securities, with a target equity allocation of 50%

Risk: Low to Moderate



Growth of \$10,000 As at September 30, 2021



Compound Returns ² As at September 30, 2021

Series	1 mth	3 mths	6 mths	YTD	1 year	3 years	5 years	10 years	psi
Empire Life Emblem Global Balanced Portfolio GIF Class L	-1.68%	0.82%	2.96%	2.39%	5.72%	4.44%	_	_	3.93%


Calendar Returns As at September 30, 2021

Series	2011	2012	2013	2014	2015	2016	2017	2018	2019	2020
Empire Life Emblem Global Balanced Portfolio GIF Class L	_	_	_	_	_	_	_	_	9.37%	6.43%

Portfolio Allocations As at September 30, 2021

Sector Allocation





Name	Weight
Canada Housing Trust No.1, 1.10%, 3/15/2031	3.12%
HONDA CANADA FINANCE INC 28JAN22 DN	2.37%
Canada Housing Trust 2.350% December 15, 2018	1.44%
Scotiabank Capital Trust 5.650% December 31, 2056	1.19%
Alphabet, Inc. Class C	1.10%
MasterCard Inc. 'A'	1.08%
Canada Housing Trust 2.650% March 15, 2028	0.99%
DEVON ENERGY CORP 8.25% 01AUG23	0.97%
Visa Inc. 'A'	0.91%
Microsoft Corporation	0.90%

Fund codes

Series	Front-end load	Low load	No load	Deferred Sales Charge
Class L	ECF12093	ECF12293	ECF12393	ECF12593

Empire Life will endeavour to ensure the information presented is accurate and updated, but will not be held liable for inaccuracies. A description of the key features of the individual variable insurance contract is contained in the Information Folder for the product being considered. **Any amount that is allocated to a Segregated Fund is invested at the risk of the contract owner and may increase or decrease in value**.





¹ Empire Life Investments Inc. is the portfolio manager of the Empire Life segregated funds and is a wholly owned subsidiary of The Empire Life Insurance Company.

² Annual Compound Returns: Returns under 1 year are simple rates of return. All others are annual compound rates of return. All returns are calculated after taking expenses, management and administration fees into account. Past performance is no guarantee of future performance.

[®] Registered trademark of The Empire Life Insurance Company. Policies are issued by The Empire Life Insurance Company.

Empire Life Emblem Global Moderate Growth Portfolio GIF — Class L



September 30, 2021

Fund Details

Inception Date: May 28, 2018
Net Assets: \$123,568,434.05

Fund Manager¹:

Empire Life Investments Inc.

Min. Investment:

\$1,000 initial, \$50 per fund

MER: 3.03%

Asset class: Global Equity Balanced

Portfolio Manager(s)

Empire Life Investment Team

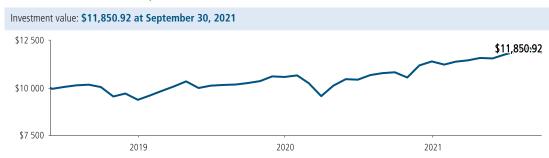
Why Invest

You are seeking growth and income by investing primarily in global equity and fixed income securities, with a target equity allocation of 70%

Risk: Low to Moderate



Growth of \$10,000 As at September 30, 2021



Compound Returns ² As at September 30, 2021

Series	1 mth	3 mths	6 mths	YTD	1 year	3 years	5 years	10 years	psi
Empire Life Emblem Global Moderate Growth Portfolio GIF Class L	-2.13%	0.82%	3.50%	4.03%	9.51%	5.67%	_	_	5.15%


Calendar Returns As at September 30, 2021

Series	2011	2012	2013	2014	2015	2016	2017	2018	2019	2020
Empire Life Emblem Global Moderate Growth Portfolio GIF Class L	_	_	_	_	_	_	_	_	12.83%	7.72%

Portfolio Allocations As at September 30, 2021

Sector Allocation





Name	Weight
Canada Housing Trust No.1, 1.10%, 3/15/2031	1.87%
TRANSCANADA PIPELINE 080CT21 DN	1.62%
TRANSCANADA PIPELINE 130CT21 DN	1.62%
HYDRO ONE INC 10NOV21 DN	1.62%
Alphabet, Inc. Class C	1.52%
MasterCard Inc. 'A'	1.49%
Visa Inc. 'A'	1.27%
Microsoft Corporation	1.25%
Canada Housing Trust 1.750% June 15, 2030	1.22%
Bank of America Corporation	1.07%

Fund codes

Series	Front-end load	Low load	No load	Deferred Sales Charge
Class L	ECF12095	ECF12295	ECF12395	ECF12595

Empire Life will endeavour to ensure the information presented is accurate and updated, but will not be held liable for inaccuracies. A description of the key features of the individual variable insurance contract is contained in the Information Folder for the product being considered. **Any amount that is allocated to a Segregated Fund is invested at the risk of the contract owner and may increase or decrease in value**.



¹ Empire Life Investments Inc. is the portfolio manager of the Empire Life segregated funds and is a wholly owned subsidiary of The Empire Life Insurance Company.

² Annual Compound Returns: Returns under 1 year are simple rates of return. All others are annual compound rates of return. All returns are calculated after taking expenses, management and administration fees into account. Past performance is no guarantee of future performance.

[®] Registered trademark of The Empire Life Insurance Company. Policies are issued by The Empire Life Insurance Company.

Empire Life Emblem Global Aggressive Growth Portfolio GIF — Class L



September 30, 2021

Fund Details

Inception Date: May 28, 2018 **Net Assets:** \$15,610,901.53

Fund Manager¹:

Empire Life Investments Inc.

Min. Investment:

\$1,000 initial, \$50 per fund

MER: 3.48%

Asset class: Global Equity

Portfolio Manager(s)

Empire Life Investment Team

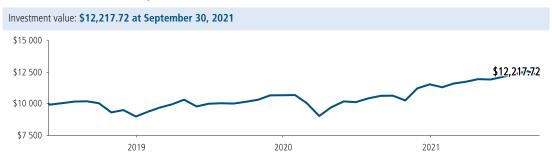
Why Invest

You are seeking growth by investing primarily in global equity securities

Risk: Low to Moderate



Growth of \$10,000 As at September 30, 2021



Compound Returns ² As at September 30, 2021

Series	1 mth	3 mths	6 mths	YTD	1 year	3 years	5 years	10 years	psi
Empire Life Emblem Global Aggressive Growth Portfolio GIF Class L	-2.84%	0.81%	4.09%	5.96%	14.87%	6.75%	_	_	6.09%


Calendar Returns As at September 30, 2021

Series	2011	2012	2013	2014	2015	2016	2017	2018	2019	2020
Empire Life Emblem Global Aggressive Growth Portfolio GIF Class L	_	_	_	_	_	_	_	_	18.70%	8.05%

Portfolio Allocations As at September 30, 2021

Sector Allocation





Name	Weight
Alphabet, Inc. Class C	2.16%
MasterCard Inc. 'A'	2.09%
Visa Inc. 'A'	1.81%
Microsoft Corporation	1.74%
Bank of America Corporation	1.54%
PNC Financial Services Group, Inc. (The) Com	1.46%
STORE Capital Corporation	1.26%
Raytheon Technologies Corporation	1.24%
FinecoBank Banca Fineco SpA	1.23%
Lowe's Companies Inc.	1.22%

Fund codes

Series	Front-end load	Low load	No load	Deferred Sales Charge
Class L	ECF12097	ECF12297	ECF12397	ECF12597

Empire Life will endeavour to ensure the information presented is accurate and updated, but will not be held liable for inaccuracies. A description of the key features of the individual variable insurance contract is contained in the Information Folder for the product being considered. **Any amount that is allocated to a Segregated Fund is invested at the risk of the contract owner and may increase or decrease in value**.



¹ Empire Life Investments Inc. is the portfolio manager of the Empire Life segregated funds and is a wholly owned subsidiary of The Empire Life Insurance Company.

² Annual Compound Returns: Returns under 1 year are simple rates of return. All others are annual compound rates of return. All returns are calculated after taking expenses, management and administration fees into account. Past performance is no guarantee of future performance.

[®] Registered trademark of The Empire Life Insurance Company. Policies are issued by The Empire Life Insurance Company.

Empire Life Multi-Strategy Global Conservative Portfolio GIF — Class L



September 30, 2021

Fund Details

Inception Date: October 23, 2019 **Net Assets:** \$26,423,834.22

Fund Manager¹:

The Empire Life Insurance Company

Min. Investment:

\$1,000 initial, \$50 per fund

MER: 2.72%
Asset class:

Global Fixed Income Balanced

Portfolio Manager(s)

Dave Paterson

Empire Life Investment Team

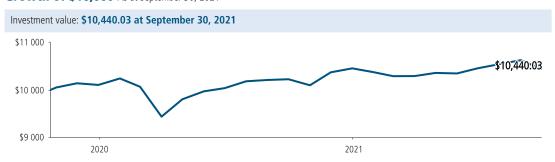
Why Invest

You are seeking income and long-term capital growth by investing primarily in fixed income securities and in global equity securities.

Risk: Low



Growth of \$10,000 As at September 30, 2021



Compound Returns ² As at September 30, 2021

Series	1 mth	3 mths	6 mths	YTD	1 year	3 years	5 years	10 years	psi
Empire Life Multi-Strat Global Conservative Po GIF Class L	3,	-0.14%	1.45%	-0.13%	2.11%	_	_	_	2.26%

Calendar Returns As at September 30, 2021

Series	2011	2012	2013	2014	2015	2016	2017	2018	2019	2020
Empire Life Multi-Strategy Global Conservative Portfolio GIF Class L	_	_	_	_	_	_	_	_	_	3.45%

Portfolio Allocations As at June 30, 2021

Sector Allocation

Information Technology 19.58% Financials 15.20% Consumer Discretionary 13.99% Health Care 12.90% Industrials 11.72% Consumer Staples 9.39% Communication Services 8.76% Materials 4.00% Utilities 1.79% Energy 1.53% Real Estate 1.13%



Underlying Fund Holdings

Name	Weight
Empire Life Multi-Strategy Global Equity GIF	31.11%
Vanguard Canadian Short-Term Bond Index ETF	16.62%
Empire Life Strategic Corporate Bond GIF	16.16%
Vanguard US Aggregate Bond Index ETF Cad Hedged	13.34%
PIMCO Monthly Income Fund	10.71%
BMO Aggregate Bond Index ETF	4.96%
Empire Life Bond Fund	3.48%

Fund codes

Series	Front-end load	Low load	No load	Deferred Sales Charge
Class L	ECF12067	ECF12267	ECF12367	ECF12567

Empire Life will endeavour to ensure the information presented is accurate and updated, but will not be held liable for inaccuracies. A description of the key features of the individual variable insurance contract is contained in the Information Folder for the product being considered. **Any amount that is allocated to a Segregated Fund is invested at the risk of the contract owner and may increase or decrease in value**.



¹ Empire Life Investments Inc. is the portfolio manager of the Empire Life segregated funds and is a wholly owned subsidiary of The Empire Life Insurance Company.

² Annual Compound Returns: Returns under 1 year are simple rates of return. All others are annual compound rates of return. All returns are calculated after taking expenses, management and administration fees into account. Past performance is no guarantee of future performance.

[®] Registered trademark of The Empire Life Insurance Company. Policies are issued by The Empire Life Insurance Company.

Empire Life Multi-Strategy Global Balanced Portfolio GIF — Class L



September 30, 2021

Fund Details

Inception Date: October 23, 2019 **Net Assets:** \$34,470,362.39

Fund Manager¹:

The Empire Life Insurance Company

Min. Investment:

\$1,000 initial, \$50 per fund

MER: 2.93%

Asset class: Global Neutral Balanced

Portfolio Manager(s)

Dave Paterson

Empire Life Investment Team

Why Invest

You are seeking a balance between long-term capital growth and earning income by investing primarily in global equity securities and fixed income securities

Risk: Low



Growth of \$10,000 As at September 30, 2021



Compound Returns ² As at September 30, 2021

Series	1 mth	3 mths	6 mths	YTD	1 year	3 years	5 years	10 years	psi
Empire Life Multi-Strategy Global Balanced Portfolio GIF Class L	-2.59%	-0.09%	2.18%	0.93%	3.69%	_	_	_	3.26%

Calendar Returns As at September 30, 2021

Series	2011	2012	2013	2014	2015	2016	2017	2018	2019	2020
Empire Life Multi-Strategy Global Balanced Portfolio GIF Class L	_	_	_	_	_	_	_	_	_	3.65%

Portfolio Allocations As at June 30, 2021

Sector Allocation

Information Technology 19.68% Financials 14.85% Consumer Discretionary 14.06% Health Care 12.96% Industrials 11.78% Consumer Staples 9.43% Communication Services 8.80% Materials 4.02% Utilities 1.80% Energy 1.48% Real Estate 1.14%



Underlying Fund Holdings

Name	Weight
Empire Life Multi-Strategy Global Equity GIF	50.73%
Empire Life Strategic Corporate Bond GIF	8.94%
Vanguard US Aggregate Bond Index ETF Cad Hedged	8.84%
PIMCO Monthly Income Fund	8.83%
iShares U.S. High Yield Bond Index ETF (CAD- Hedged)	5.45%
Vanguard Canadian Short-Term Bond Index ETF	4.94%
Empire Life Bond Fund	4.44%
BMO Aggregate Bond Index ETF	3.96%

Fund codes

Series	Front-end load	Low load	No load	Deferred Sales Charge
Class L	ECF12068	ECF12268	ECF12368	ECF12568

Empire Life will endeavour to ensure the information presented is accurate and updated, but will not be held liable for inaccuracies. A description of the key features of the individual variable insurance contract is contained in the Information Folder for the product being considered. **Any amount that is allocated to a Segregated Fund is invested at the risk of the contract owner and may increase or decrease in value**.



¹ Empire Life Investments Inc. is the portfolio manager of the Empire Life segregated funds and is a wholly owned subsidiary of The Empire Life Insurance Company.

² Annual Compound Returns: Returns under 1 year are simple rates of return. All others are annual compound rates of return. All returns are calculated after taking expenses, management and administration fees into account. Past performance is no guarantee of future performance.

[®] Registered trademark of The Empire Life Insurance Company. Policies are issued by The Empire Life Insurance Company.

Empire Life Multi-Strategy Global Growth Balanced Portfolio GIF — Class L



September 30, 2021

Fund Details

Inception Date: January 18, 2021 **Net Assets:** \$4,417,543.76

Fund Manager¹:

The Empire Life Insurance Company

Min. Investment:

\$1,000 initial, \$50 per fund

MER: 2.98%

Asset class: Global Neutral Balanced

Portfolio Manager(s)

Dave Paterson

Empire Life Investment Team

Risk: Low to Moderate



Performance As at September 30, 2021

As this fund is new, this information is not available.

Portfolio Allocations As at June 30, 2021

Sector Allocation



Asset Allocation



Underlying Fund Holdings

Name	Weight
Empire Life Multi-Strategy Global Growth Class	58.62%
Empire Life Strategic Corporate Bond GIF	19.26%
iShares U.S. High Yield Bond Index ETF (CAD- Hedged)	7.76%
PIMCO Monthly Income Fund	6.21%
Empire Life Bond Fund	4.24%

Fund codes

Series	Front-end load	Low load	No load	Deferred Sales Charge
Class L	ECF12064	ECF12264	ECF12364	ECF12564

Empire Life will endeavour to ensure the information presented is accurate and updated, but will not be held liable for inaccuracies. A description of the key features of the individual variable insurance contract is contained in the Information Folder for the product being considered. **Any amount that is allocated to a Segregated Fund is invested at the risk of the contract owner and may increase or decrease in value**



¹ Empire Life Investments Inc. is the portfolio manager of the Empire Life segregated funds and is a wholly owned subsidiary of The Empire Life Insurance Company.

² Annual Compound Returns: Returns under 1 year are simple rates of return. All others are annual compound rates of return. All returns are calculated after taking expenses, management and administration fees into account. Past performance is no guarantee of future performance.

[®] Registered trademark of The Empire Life Insurance Company. Policies are issued by The Empire Life Insurance Company.

Empire Life Multi-Strategy Global Moderate Growth Portfolio GIF — Class L



September 30, 2021

Fund Details

Inception Date: October 23, 2019 **Net Assets:** \$25,794,482.24

Fund Manager¹:

The Empire Life Insurance Company

Min. Investment:

\$1,000 initial, \$50 per fund

MER: 3.03%

Asset class: Global Equity Balanced

Portfolio Manager(s)

Dave Paterson

Empire Life Investment Team

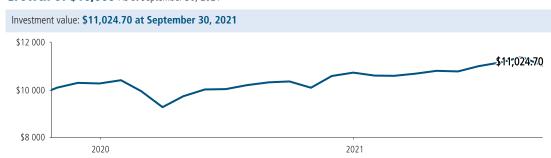
Why Invest

You are seeking long-term capital growth and income by investing primarily in global equity securities and fixed income securities

Risk: Low to Moderate



Growth of \$10,000 As at September 30, 2021



Compound Returns ² As at September 30, 2021

Series	1 mth	3 mths	6 mths	YTD	1 year	3 years	5 years	10 years	psi
Empire Life Multi-Strategy Global Moderate Growth Portfolio GIF Class L	-3.18%	0.21%	3.18%	2.77%	6.46%	_	_	_	5.15%

Calendar Returns As at September 30, 2021

Series	2011	2012	2013	2014	2015	2016	2017	2018	2019	2020
Empire Life Multi-Strategy Global Moderate Growth Portfolio GIF Class L	_	_	_	_	_	_	_	_	_	4.45%

Portfolio Allocations As at June 30, 2021

Sector Allocation





Underlying Fund Holdings

Name	Weight
Empire Life Multi-Strategy Global Equity GIF	71.16%
PIMCO Monthly Income Fund	6.85%
Empire Life Strategic Corporate Bond GIF	6.44%
Vanguard US Aggregate Bond Index ETF Cad Hedged	5.42%
iShares U.S. High Yield Bond Index ETF (CAD- Hedged)	3.44%
BMO Aggregate Bond Index ETF	3.24%
Empire Life Bond Fund	0.06%

Fund codes

Series	Front-end load	Low load	No load	Deferred Sales Charge
Class L	ECF12069	ECF12269	ECF12369	ECF12569

Empire Life will endeavour to ensure the information presented is accurate and updated, but will not be held liable for inaccuracies. A description of the key features of the individual variable insurance contract is contained in the Information Folder for the product being considered. **Any amount that is allocated to a Segregated Fund is invested at the risk of the contract owner and may increase or decrease in value**.



¹ Empire Life Investments Inc. is the portfolio manager of the Empire Life segregated funds and is a wholly owned subsidiary of The Empire Life Insurance Company.

² Annual Compound Returns: Returns under 1 year are simple rates of return. All others are annual compound rates of return. All returns are calculated after taking expenses, management and administration fees into account. Past performance is no guarantee of future performance.

[®] Registered trademark of The Empire Life Insurance Company. Policies are issued by The Empire Life Insurance Company.

Empire Life will endeavour to ensure the information presented is accurate and updated, but will not be held liable for inaccuracies. A description of the key features of the individual variable insurance contract is contained in the Information Folder for the product being considered. Any amount that is allocated to a Segregated Fund is invested at the risk of the contract owner and may increase or decrease in value. Please read the information folder, contract and fund facts before investing.

- * Empire Life Investments Inc. is the portfolio manager of the Empire Life segregated funds and is a wholly owned subsidiary of The Empire Life Insurance Company.
- ** Annual Compound Returns: Returns under 1 year are simple rates of return. All others are annual compound rates of return. All returns are calculated after taking expenses, management and administration fees into account. Past performance is no guarantee of future performance.
- [®] Registered trademark of **The Empire Life Insurance Company**. Policies are issued by The Empire Life Insurance Company.

The Empire Life Insurance Company

259 King Street East, Kingston, ON K7L 3A8

Insurance & Investments – Simple. Fast. Easy.[®] empire.ca info@empire.ca 1 877 548-1881

